

Available online at http://www.journalcra.com

International Journal of Current Research Vol. 5, Issue, 04, pp.912-914, April, 2013 INTERNATIONAL JOURNAL OF CURRENT RESEARCH

RESEARCH ARTICLE

EFFECT OF FUMIGATION OF BOTANICALS ON SEED MYCOFLORA AND SEEDLING GROWTH ¹Shirurkar Deepavali, D. and ^{2,*}Wahegaonkar Nilima, K.

¹Annasaheb Magar Mahavidyalaya, Hadapsar, Pune 411028 ²Vasantrao Naik Mahavidyalaya, Aurangabad, Maharashtra

ARTICLE INFO	ABSTRACT

Article History:

Received 25th January, 2012 Received in revised form 28th February, 2013 Accepted 09th March, 2013 Published online 13th April, 2013

Key words:

Botanicals, Fumigation treatment, Maize grains, Preservation, Stored grains.

INTRODUCTION

Maize (Zea mays L.) is one of the main cereals as a source of food, forage and processed products for industry. World production of maize is around 790 million tons. As a staple food it provides more than one-third of the calories and proteins in some countries (Chulze, 2010). In developing countries maize is a major source of income to farmers among whom many are resource-poor. Maize cultivation in the world is limited by diseases which cause grain loss of about 11% of the total production. The control of maize diseases is very important as a complementary technology to boost maize production. Various approaches have been used over many decades to control maize diseases (Tagne, 2008). Stored maize is a man-made ecosystem in which quality and nutritive changes occur because of interactions between physical, chemical and biological factors. Fungal spoilage and mycotoxin contamination are of major concern (Chulze, 2010). Effective and efficient control of seed borne fungi can be achieved by the use of synthetic chemical fungicides but cannot be applied to grains for reasons of pesticide toxicity (Harris et al., 2001). Chemical fungicides cause serious environmental problems and are toxic to nontarget organisms (Anon., 2005). Wide use of pest control methods, which are eco-friendly and effective, can be used as fungicides (Mohana et al., 2011). Exploitation of botanicals in crop protection and prevention of biodeterioration caused by fungi is very essential. In view of these, the author screened some botanicals against seedborne fungi. Chemical fungicides are costly, environmentally hazardous with non-target effects hence biocontrol strategies are gaining importance in controlling the fungi. Fumigation will be one of the effective and valuable control strategies for the preservation of grains and other stored commodities for many years to come. It is the cheapest method available for disinfesting grain (Winks, 1990).

MATERIALS AND METHODS

Sources of botanicals

Different plant parts were collected from local areas. Fresh and healthy leaves of *Azadirecta indica* (neem), seeds of *Trachyspermum ammi*

Fungal deterioration of stored grains is a chronic problem in the Indian storage system. When fungi associate with grains, they often reduce both the quality and yield of grains (Violeta *et al.*, 2003). Mycotoxins produced by these fungi are hazardous for human beings and animals. In the present study, maize grains are fumigated by dry powders of leaves of *Azadirecta indica* (neem), seeds of *Trachyspermum ammi* (ajwain/ ajowan) and *Anethum graveolens* (Synonyms, *Peucedanum graveolens*) (Shepa/dill seeds), peels of *Citrus sinensis* (lemon), *C. medica* (sweet lime) and *C. reticulate* (orange) and stored in cotton bags for 30 days. The results indicated that fumigation of botanicals controlled growth of seed borne fungi viz *Aspergillus flavus*, *Aspergillus oryzae*, *Aspergillus niger*, *Aspergillus terreus*, *Aspergillus fumigatus Fusarium moniliforme*, *Fusarium solani* and *Penicillium sp.* All the natural product fumigation treatments applied were also significantly effective in enhancing seed germination, seedling length and chlorophyll content. The findings emphasize on toxicity of fumigation of botanicals for preserving stored grain and strengthen the possibility of using them as an alternative to chemicals for preserving stored grains.

Copyright, IJCR, 2013, Academic Journals. All rights reserved.

(ajwain/ ajowan) and Anethum graveolens (Synonym, Peucedanum graveolens) (Shepa/dill seeds) were collected from local market. Peels of Citrus sinensis (lemon), C. medica (sweet lime) and C. reticulate (orange) were collected from juice shops. All botanicals were air dried at room temperature for 3-4 days and finely powdered using a blender.

Fumigation of seeds

Grains of maize varieties were collected from market, farmers and store houses. 1kg seeds of each variety were divided into two lots and each seed lot was placed in cotton bag. One of the lots of collected seeds of maize varieties was fumigated with different botanicals. A wooden box was bifurcated into upper and lower compartments by means of 2 mm size porous metallic sieve (Krishnamurthy and Shashikala, 2006). Surface of lower compartment was covered by aluminum sheet and with hot plate. 500 g maize seeds of different varieties were placed on upper compartment and dry powders of botanicals (50 g) were taken separately and burnt in lower shelf in such a way that only fumes came out of the botanicals and maize lot was exposed to the fumes through porous metallic sieve. This process was carried out until all botanicals were burnt out completely. Then exposed maize grains were stored in cotton bags at room temperature for 30 days.

Detection of seed Mycoflora

For determination of seed mycoflora under treated and non-treated (control) condition, agar plate method and blotter technique was used as described by International Seed Testing Association, ISTA (1976). For isolation of seed borne mycoflora, pre-sterilized corning glass Petri-plates of 9 cm diameter were poured with 25 ml of autoclaved media. On cooling of the medium, 05 seeds per Petri-plate were spaced at equal distance aseptically. Fifty seeds were tested for each treatment. The plates were incubated at room temperature $(25 \pm 2^{\circ}c)$ under natural day night conditions. Seeds were examined for fungal growth after seven days of incubation and fungi were identified under microscope.

Germination studies

Treated and non-treated seeds (5seeds/plate) were placed equidistantly on the Petriplates with wet cotton and germination paper (Dhavale, 1988 and Janardhan *et al.* 2011). The plates were kept wet by frequent spraying of water. The plates were incubated at room temperature ($25 \pm 2^{\circ}$ c) under natural day night conditions. After 5 days the seed germination was recorded. All experiments were carried out in triplicates.

Pot culture studies

Treated and non-treated seeds (5seeds/pot) were placed equidistantly in plastic pots containing sterile soil. After 14 days seedling growth in terms of root and shoot length was measured and chlorophyll content was estimated by Arnon's method (1949).

Statistical analysis

All the experiments were performed in four replicates and the results were averaged. Analysis of Variance (ANOVA) technique has been applied to observe the statistical significance of botanicals on germination %, total length and total chlorophyll content of seedlings as well as significance of varieties with respect to germination %, total length and total chlorophyll content of seedling. P value, 0.05 is considered to be statically significant.

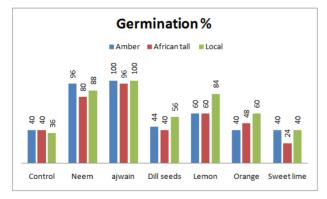
RESULTS AND DISCUSSION

Detection of mycoflora

Under control condition (non-treated seeds) on different agar media and blotter method eight species of fungi were found to be associated with seeds of three different maize varieties like Amber, Local, and African tall with different frequency. These species were identified as *Aspergillus flavus, Aspergillus oryzae, Aspergillus niger, Aspergillus terreus, Aspergillus fumigatus Fusarium moniliforme, Fusarium solani* and *Penicillium sp.* In treated seeds frequency of fungal species was found to be negligible.

Germination studies

Amber variety showed enhancement in germination percentage when seeds were fumigated with leaves of *Azadirecta indica* (neem), peels of *Citrus sinensis* (lemon), seeds of *Trachyspermum ammi* (ajwain/ajowan) and *Anethum graveolens* (Shepa/dill seeds) while germination % was same as control when seeds were fumigated with peels of *C. medica* (sweet lime) and *C. reticulate* (orange). Germination % was significantly increased in African tall variety when seeds were treated (fumigated) with all botanicals except peels of *C. medica* (sweet lime). Fumigation treatments of all botanicals were very effective to enhance germination% in Local variety. Fumigation treatment of ajwain seeds and neem leaves recorded highest germination % in all varieties of maize (Graph 1).

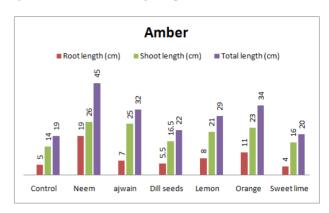


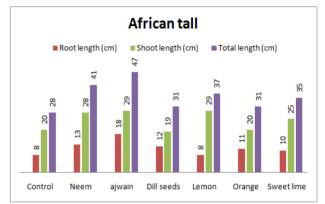
Graph 1 - Effect of fumigation of botanicals on germination %.

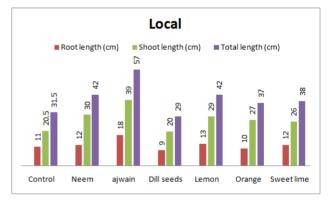
Pot culture studies

Estimation of chlorophyll content and root, shoot and total length was recorded in 14 days old seedling. Root length of seedlings varied

according to botanicals but in all varieties shoot length and total length is augmented in treated seedling (Graph 2).

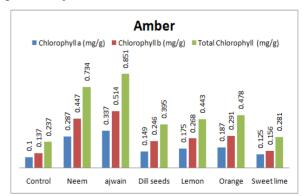


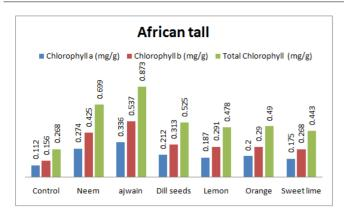


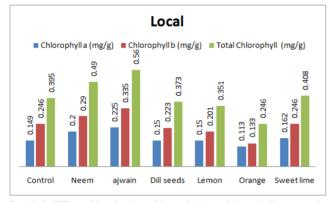


Graph 2 - Effect of fumigation of botanicals on seedling length (in cm).

Significantly enhanced in Chlorophyll a, chlorophyll b and total Chlorophyll content was recorded in all varieties of maize when seeds were fumigated with all mentioned botanicals (Graph 3). Exceptional increase in chlorophyll content was noted in seedlings with seeds fumigated with ajwain seeds and neem leaves.







Graph 3 - Effect of fumigation of botanicals on chlorophyll content (in mg/g) of seedling.

P value < 0.05 is considered to be statistically significant. The results show that there exists statistical significance between Germination and botanical fumigation treatment, Germination and maize varieties, Total length of seedling and botanical fumigation treatment, Total length of seedling and maize varieties and Total chlorophyll content and botanical fumigation treatment. Total chlorophyll content and maize varieties are statistically non-significant (Table 1).

Table 1. Statistical Analysis of data	Table	1.	Statistical	Anal	lvsis	of	data
---------------------------------------	-------	----	-------------	------	-------	----	------

Sr no.	Variables	F Value	P Value	Analysis/Result
1	Germination and botanical fumigation treatment	35.53	$0.00000058 < \alpha = 0.05$	Significant
2	Germination and maize varieties	3.966	$0.047616 < \alpha = 0.05$	Significant
3	Total length of seedling and botanical fumigation treatment	6.12	$0.0038 < \alpha = 0.05$	Significant
4	Total length of seedling and maize varieties	8.06	$0.0060 < \alpha = 0.05$	Significant
5	Total chlorophyll content and botanical fumigation treatment	8.085	$\begin{array}{c} 0.001174 \\ < \alpha = 0.05 \end{array}$	Significant
6	Total chlorophyll content and maize varieties	3.36	$0.069 > \alpha = 0.05$	Non- Significant

Seed-borne fungi render serious problems in agriculture, environment pollution, human and animal health, as well as in economic aspects. Botanicals are easily available for farmers. The fumigation treatments of botanicals applied were significantly effective in the management of seed-borne fungi during storage. Synthetic antifungal chemicals have been used for preservation of stored grains. Considering health and economic problems, these natural plant products may efficaciously replace toxic chemicals and offer alternative method for management of seed borne fungi. These treatments are simple to apply and cost effective for management of seed borne fungi during storage. This study was aimed to document extent of adoption of management practices of seed borne fungi during storage. Fumigation with botanicals for control of seed borne fungi was practiced to justify the effectiveness of this method, so that the poor farmers of our country would practice this method in their house without facing any technological distresses for seed storage. The authors have tried to make this methodology easy to practice without any kind of special training to the poor farmers in the country. In relation to above work effect of fumigation of botanicals on seed mycoflora and seedling growth references are very scanty. There is a need to work more on this line which is very promising, easy to practice and cost effective.

Acknowledgments

The authors would like to acknowledge BCUD, University of Pune, for financial support. We thank Prof. S. G. Gujrathi for statistical assistance and Miss. Harshada Jadhav and Miss. Seema Sherkar for technical assistance.

REFERENCES

- Anon. (2005). Pest control background. Int. J. Pest Control 45 (2): 232–233.
- Arnon D.L. (1949). Copper enzymes in isolated chloroplast. I. Polyphenol oxidase in Beta vulgaris. Plant Physiol., 24: 1-15.
- Chulze S. N. (2010). Strategies to reduce mycotoxin levels in maize during storage: a review. Food Additives and Contaminants Vol. 27, No. 5, May 2010, 651–657
- Dhavale D.D. (1988). Physiological studies in safflower (*Carthamus tinctorius* L.) cv. Tara during germination and early seedling growth under saline conditions. M.Phil Dissertation Submitted to the University of Pune.
- Harris, C.A., Renfrew, M.J. and Woolridge, M.W. (2001). Assessing the risk of pesticide residues to consumers: recent and future developments. Food additives and Contamination 18: 1124-1129.
- ISTA, (1976). International rules for seed testing, rules (1976). Seed Sci. and Technol., 4: 3-49.
- Janardhan A., D. Subramanyam, A. Praveen Kumar, M. Reddi Pradeep and G. Narasimha, (2011). Aflatoxin Impacts on Germinating Seeds. Annals of Biological Research, 2011, 2 (2): 180-188.
- Mohana, Devihalli Chikkaiah, Pravin Prasad, Veena Vijaykumar and Anandrao Raveesha Koteshwara. (2011). Plant extract effect on Seed-borne pathogenic fungi from seeds of paddy grown in southern India. Journal of plant Protection Research, 51(2): 101-106.
- Tagne, A., Feujio, T.P., Sonna, C., (2008). Essential oil and plant extracts as potential substitutes to synthetic fungicides in the control of fungi. ENDURE International Conference 2008, Diversifying crop protection, 12-15 October 2008
- Violeta Baliukoniene, Bronius Bakutis and Henrikas Stankevicius, (2003). Mycological and mycotoxicological Evaluation of grains. Ann Agric Environ Med, 2003, 10, 223-227.
- Winks R.G. (1990). Recent developments in fumigation technology with emphasis on Phosphine. In "Fumigation and controlled atmosphere storage of grain". Publication Code: PR025, ISBN: 1 86320 018 5, Date Released: 01/01/1990, Author(s): B R Champ, E Highley and H J Banks)