



International Journal of Current Research Vol. 7, Issue, 07, pp.17689-17692, July, 2015

## RESEARCH ARTICLE

# COMPARATIVE EFFECTS OF DL-METHIONINE AND N-METHIONINE ON GROWTH PERFORMANCE AND BIOCHEMICAL PARAMETERS OF BROILERS

# \*Arvind Sharma and Shashi Ranjan

Natural Herbs and Formulations, Mandawar, Dehradun Road, Roorkee 247667, (Uttarakhand), India

#### **ARTICLE INFO**

#### Article History:

Received 22<sup>nd</sup> April, 2015 Received in revised form 27<sup>th</sup> May, 2015 Accepted 19<sup>th</sup> June, 2015 Published online 28<sup>th</sup> July, 2015

#### Key words:

DL-Methionine, N-Methionine, Broiler, FCR

#### **ABSTRACT**

Methionine is essential for various vital functions in body such as: protein synthesis, regulation of cell division, methyl donor, reduces reactive oxygen species etc. it also helps in enhancing overall growth performance, feed efficiency utilization and livability in broilers. Synthetic methionine is metabolized into highly toxic compounds such as methylpropionate, thereby, adversely altering the performance of poultry birds. Synthetic methionine is listed among the prohibited synthetic substances and its usage has been questioned in organic farming practices. Therefore, there is great renewed interest in developing natural alternative supplements to maintain animal performance and well being. The aim of the present experimental study is to evaluate efficacy of herbal formulation N-Methionine (Natural Herbs & Formulation, India) and synthetic methionine in improving overall growth, productivity and performance in poultry birds. In this study we concluded that supplementation of N- Methionine (herbal methionine manufactured by Natural Herbs and Formulation Pvt. Ltd. India) can replace synthetic DL-Methionine as evident by the comparable bird's growth, viability, biochemical parameters.

Copyright © 2015 Arvind Sharma and Shashi Ranjan. This is an open access article distributed under the Creative Commons Attribution License, which permits unrestricted use, distribution, and reproduction in any medium, provided the original work is properly cited.

*Citation*: Arvind Sharma and Shashi Ranjan, 2015. "Comparative effects of dl-methionine and n-methionine on growth performance and biochemical parameters of broilers", *International Journal of Current Research*, 7, (7), 17689-17692.

## **INTRODUCTION**

Methionine, an indispensable amino acid, must be supplied in the diet of the chicken, as the poultry birds are unable to synthesize it in the amounts necessary to sustain life and growth. Methionine is required at higher level than normal level to fulfill with the increased tissue demands when bird is predisposed to fast growth along with high production performance. Recently the safety of such practices has been questioned and their use is becoming restricted in many regions of the world. Therefore, there is great renewed interest in developing natural alternative supplements to maintain animal performance and well being (Leeson and summer, 2001). Methionine is essential for various vital functions in body such as: protein synthesis, regulation of cell division, methyl donor, reduces reactive oxygen species etc. it also helps in enhancing overall growth performance, feed efficiency utilization and livability in broilers (Binder, 2003). An important aspect of protein and methionine interrelationship is the ability of both to act as lipotropic agents. The production of lean carcasses has become especially important as producers are changing gradually from selling live birds to selling meat.

\*Corresponding author: Arvind Sharma

Natural Herbs and Formulations, Mandawar, Dehradun Road, Roorkee 247667, (Uttarakhand), India.

Methionine may act as a lipotropic agent through its role as an amino acid in balancing protein or through its role as a methyl donor and involvement in choline, betaine, folic acid and vitamin B metabolism (Young et al., 1955). Synthetic methionine is metabolized into highly toxic compounds such as methylpropionate, thereby, adversely altering the performance of poultry birds (Bender, 1975). Synthetic methionine is listed among the prohibited synthetic substances and its usage has been questioned in organic farming practices (Anonymous, 1999). The aim of the present experimental study is to evaluate efficacy of herbal formulation N-Methionine (Natural Herbs & Formulation, India) and synthetic methionine in improving overall growth, productivity and performance in poultry birds. N- Methionine is phytoadditive containing herbal ingredients that mimic the activity of methionine. Under Indian conditions, herbal methionine (N- Methionine) has been found to replace DL-methionine very effectively when used in broiler rations (Chattopadhyay, 2006; Kalbande et al., 2009).

### **MATERIALS AND METHODS**

Six months old, commercial broiler chicks were randomly divided into three experimental groups, each of which comprised three replicates. Each replicate consisted of 50 birds. Groups were control (C) - Basal diet without methionine supplementation, treatment 1  $(T_1)$  - Diet with synthetic DL-

methionine at 1.2 kg ton<sup>-1</sup> of feed and treatment 2 (T<sub>2</sub>) - Diet with herbal-methionine as N-Methionine at 1.2 kg ton<sup>-1</sup> of feed. The rations were isonitrogenic in control and treatment groups and formulated according to BIS (1992). The research was carried at the research center of Natural Herbs & Formulations, India. Nutritional analysis of diets was done in compliance to AOAC (1995) standards. Chicks were vaccinated against Ranikhet and infectious bursal diseases on the 7th and 14th days of their lives, respectively.

### **Growth parameters**

The growth parameters evaluated on week 3 and 6 of their lives were, weight gain, feed intake, feed conversion and viability.

**Biochemical parameters:** Blood samples were drawn from the right jugular vein and total plasma protein in each sample was determined with the help of UV visible Spectrophotometer as per the method described in diagnostic kit (Keller, 1991).

Plasma albumin in each sample was determined with the help of autoanalyzer, Microlab 300 as per the method described in diagnostic kit (Tietz, 1994). Statistical analysis of the data was done by "one-way ANOVA" followed by Multiple Comparison Test (Genstat 32.0).

#### **RESULTS AND DISCUSSION**

The mean weekly body weights of broilers fed with three different dietary levels from 01 to 06 weeks of age and growth and biochemical parameters were observed after 03 weeks (Table 1, Figur1 and Figure 2) and 06 weeks (Table 2, Figure 3 and Figure 4) of age. Maximum weight gain was observed in  $T_2$  (943 gm) after 03 weeks of fed with N-Methionine. Feed gain in  $T_2$  significantly high with S.E.D (2.25), least significant difference (5.49) and coefficient of variance (0.4) at P< 0.01% as compared to control (without methionine supplement) and  $T_1$  fed with synthetic DL-Methionine.

Table 1. Comparative effect of synthetic and Herbal methionine (N-Methionine) on broilers after 03 weeks

Treatment	Weight gain (gm.)	Feed intake(gm.)	Feed conversion rate	Mortality (%)	Total protein (gdL <sup>1</sup> )	Albumin (gdL <sup>1</sup> )
Control	664.77	1002.2	1.51	7.1	3.16	1.288
$T_1$	693.77	1118.5	1.61	5.17	3.31	1.34
$T_2$	943.13	1326.9	1.40	1.17	3.66	1.36
S.E.D	2.247	15.35	0.017	0.47	0.03	0.007
CV	0.4	1.6	1.3	12.7	1.1	0.7
LSD	5.49	37.56	0.04	1.14	0.07	0.018
P Value	*	**	*	**	**	*

T<sub>1</sub>- treatment of synthetic methionine; T<sub>2</sub>- treatment of Herbal methionine (N-Methionine); \*- significantly different at P< 0.01 and

\*\*- significantly different at P< 0.05

Table 2. Comparative effect of synthetic and Herbal methionine (N-Methionine) on broilers after 06 weeks

Treatment	Weight gain (gm.)	Feed intake(gm.)	Feed conversion rate	Mortality (%)	Total protein (gdL1)	Albumin (gdL1)
Control	1314.2	2022	1.54	8.07	3.18	1.25
T1	1481.3	2486	1.67	5.6	3.27	1.05
T2	1974.3	2880	1.45	1.53	3.59	1.35
S.E.D	6.91	29.5	0.023	0.265	0.03	0.04
CV	0.6	1.5	1.7	6.4	1.1	4.1
LSD	16.91	72.3	0.06	0.649	0.074	0.09
P value	*	*	*	**	*	NS

 $T_1$ - treatment of synthetic methionine;  $T_2$ - treatment of Herbal methionine (N-Methionine); \*- significantly different at P< 0.01; \*\*- significantly different at P< 0.05 and NS- not significantly different

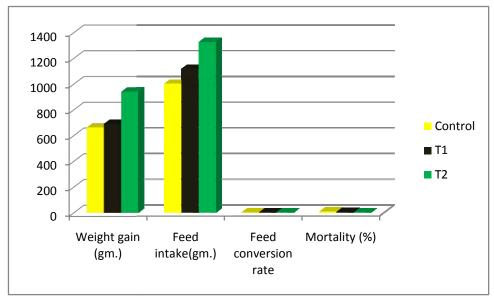


Figure 1. Comparative effect of synthetic and Herbal methionine (N-Methionine) on growth parameters of broilers after 03 weeks

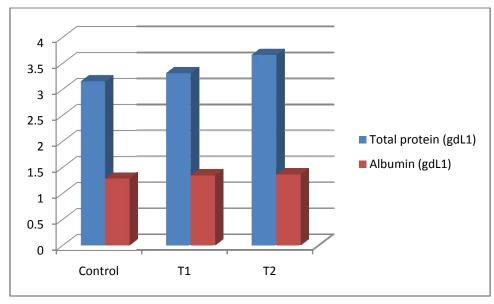


Figure 2. Comparative effect of synthetic and Herbal methionine (N-Methionine) on biochemical parameters of broilers after 03 weeks

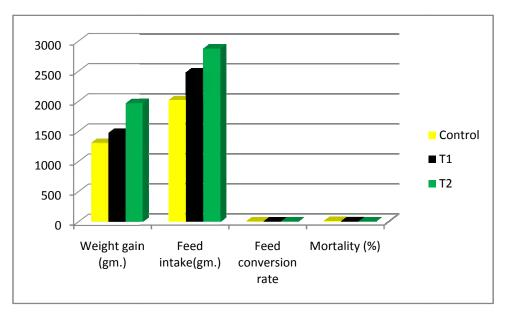


Figure 3. Comparative effect of synthetic and Herbal methionine (N-Methionine) on growth parameters of broilers after 06 weeks

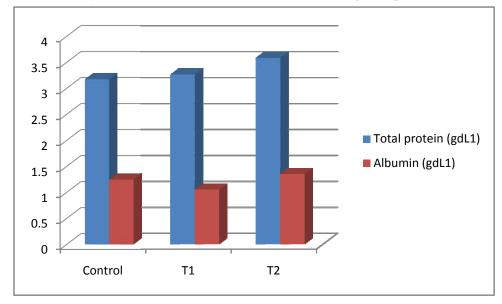


Figure 4. Comparative effect of synthetic and Herbal methionine (N-Methionine) on biochemical parameters of broilers after 06 weeks

Other growth parameters feed intake, FCR and livability were found best in T2. Feed intake (1326.9 gm) was observed maximum whereas mortality and FCR were found minimum (1.17) and (1.40) in  $T_2$  and significantly different at P < 0.05, P<0.01 and P<0.05 respectively. Results of growth parameters were also noted in same trend after 06 weeks. All growth parameters were significantly different at P< 0.01accept mortality. Similar results were reported by (Narayanswamy and Bhagwat, 2010) who found that the birds in herbal methionine group showed a significant increase gain in body weight as compared to the birds in control group and numerically higher weight gain as compared to the chicks in synthetic methionine group. Similar results with regards to FCR were also observed by (Chattopadhyay, 2003) who found that supplementation of herbal methionine at the rate of 15g/kg showed better FCR compared to DL-methionine supplemented birds. Furthermore, increasing in body weight gain, feed intake, FCR and viability of chicks with herbal methionine supplementation is similar to the findings of (Itoe et al., 2010; Chattopadhyay, 2006; Kalbande et al., 2009). The increase in weight gain was attributed to the potential role of methionine in promoting growth (Itoe et al., 2010). In regards of biochemical parameters, they were also observed maximum 3.66 gdL<sup>1</sup> and 1.36 gdL<sup>1</sup> for total protein and albumin protein respectively in T<sub>2</sub>. Concentration of total protein and albumin protein were significantly different with S.E.D. (0.03 and 0.01), least significant difference (0.07 and 0.018) and Coefficient difference (1.1 and 0.70) at P< 0.05 and P< 0.01 respectively after 03 weeks of age. Similar trend was also observed after 06 weeks but results for albumin in serum were not significantly different among the treatments. Total protein and albumin concentration in plasma were in the normal range throughout the experiment (Prabhakaran et al., 1996 and Halder and Roy, 2007).

### Conclusions

The experiment clearly indicated that supplementation of N-Methionine along with normal diet in commercial broiler ration could be beneficial for enhancing or better growth of chicks as compared to synthetic Methionine.

### REFERENCES

Anonymous, 1999. Statistica v5.5. Statsoft, Inc., Tulsa, OK, USA.

- Bender, D.A., 1975. Amino acid metabolism. John Wiley and Sons. Ltd., 1st Ed., New York, USA, pp: 112-142.
- Binder, M. 2003. Life cycle analysis of DL-methionine in broiler meat production. In: Information for the feed industry, Degussa feed additives, Hanau-Wolfgang, Germany. pp. 1-8.
- Chattopadhyay, K., Mondal, M.K. and Roy, B. 2006. Comparative efficacy of DL- methionine and herbal methionine on performance of broiler chicken. *Int. J. Poult. Sci.* 5: 1034-1039. http://dx.doi.org/10.3923/ijps.1034.1039.
- Chattopadhyay, R.R. 2003. Possible mechanism of hepatoprotective activity of Azadirachta indica leaf extract. *J. Ethnopharmacol.*, 89: 217-9.
- Halder, G. and Roy, B. 2007. Effect of Herbal or Synthetic Methionine on Performance, Cost Benefit Ratio, Meat and Feather Quality of Broiler Chicken. *Int. J. of Agri. Res.*, 2: 987-996. DOI: 10.3923/ijar.2007.987.996
- Itoe, S. Dafwang, I.I. and Bawa, G.S. 2010. Evaluation of Methiorep as a substitute for methionine in broiler diets. *Int. J. Poult. Sci.*, 9 (8): 809-812.
- Kalbande, V.H., Ravikanth, K., Maini, S. and Rekhe, D.S. 2009. Methionine supplementation options in poultry. *Int. J. Poult. Sci.*, 8(6): 588-591.
- Keller, H. 1991. Klinisch-Chemische Labordianostikfun Die Praxis. 2nd Edn., George Thieme Veriag, Stuttgart, pp. 263.
- Leeson, S. and Summers, J.D., 2001. Scott's Nutrition of the Chicken, (4th Edn.), Academic press. Guelph, Ontario, Canada, pp: 466-468.
- Narayanswamy, H.D. and Bhagwat, V.G. 2010. Evaluating the efficacy of methionine supplementation options in commercial broiler chickens. Poul Lin., 3: 5-7.
- Prabhakaran, V., Chithravel, V., Prabhakaran, S.K. and Saravanan, C.S. 1996. Haematological and biochemical profile of white leghorn chickens. *Indian J. Anim. Health.*, 35: 11-15.
- Tietz, N.W. 1994. Text book of Clinical Chemistry. 2nd Edn., W.B. Saunders and Company, Philadelphia, pp: 703.
- Young, R.J., Norris, L.C. and Heuser, G.F. 1955. The chick's requirement for folic acid in the utilization of choline and its precursors betaine and methylaminoethanol. *J. Nutr.*, 55: 362-365.

\*\*\*\*\*