

REVIEW ARTICLES

Available online at http://www.journalcra.com

International Journal of Current Research Vol. 13, Issue, 03, pp.16805-16808, March, 2021

DOI: https://doi.org/10.24941/ijcr.41089.03.2021

INTERNATIONAL JOURNAL OF CURRENT RESEARCH

OPEN ACCESS

REVIEW ON FLAVONOIDS WHICH ACTS AS IMPORTANT MOIETY IN PHARMACEUTICAL SCIENCE

^{1*}Gajbhiye A.V., ²Bagul V.R., ³Palwe S.D., ⁴Kadam V.V. and ⁵Mahale B.N.

^{1,2,4,5} Department of Chemistry, MGV's Arts, Science and Commerce College, Surgana, Dist. Nashik ³Department of Botany, MGV's Arts, Science and Commerce College, Surgana, Dist. Nashik

ARTICLE INFO

ABSTRACT

Article History: Received 15th December, 2020 Received in revised form 24th January, 2021 Accepted 19th February, 2021 Published online 30th March, 2021

Key Words:

Flavonoids, Growth Promoting, Pharmaceutical, Agriculture, Biochemical Effect. Flavonoids has been important constituents of plants and fruits. Its basic structure consists of C6— C3—C6 rings with different substitution patterns to produce a series of subclass compounds. Flavonoids acts as health promoting and disease preventing dietary supplements. Flavonoids are necessary for plant growth development and reproduction and also flavonoids are major class of plant secondary metabolites. Flavonoids has a biochemical effect on enzymes, hormones. Flavonoids acts as anti-oxidant, anti-bacterial, anti-viral, anti- inflammatory. Flavonoids has been an indispensable part of nutraceutical, pharmaceutical, medicinal, cosmetic and other applications Flavonoids act as a growth stimulating compound. This review highlight importance of flavonoids in terms of medicinal properties and also as dietary constituents which will help to redirect the use of flavonoids in the various sectors like medicine, food science and also agriculture.

Copyright © 2021. Gajbhiye et al. This is an open access article distributed under the Creative Commons Attribution License, which permits unrestricted use, distribution, and reproduction in any medium, provided the original work is properly cited.

Citation: Gajbhiye A.V., Bagul V.R., Palwe S.D., Kadam V.V. and Mahale B.N. "Review on Flavonoids which acts as important moiety in Pharmaceutical Science,", 2021. *International Journal of Current Research, 13, (03), 16805-16808.*

INTRODUCTION

Flavonoids represent a large group of polyphenolic compounds having benzo-y-pyrone structure. Flavonoids occurs naturally in plants. Generally, flavonoids consist of 15 carbon skeleton which contains two benzene rings linked through a heterocyclicpyrene ring. Flavonoids plays a vital role in biological processes in plants, animals and bacteria. Thus, depending on the linking position of aromatic ring, they are classified as flavonoids (2-phenylbenzopyrans), isoflavonoids (3-phenylbenzopyrans) and neoflavanoids (4phenylbenzopyrans). These contain common moiety i.e., chalcones and thus are structurally and biogenetically related.Flavonoidsplays a vital role in biological processes in plants, animals and bacteria. Aroma and colour of the flower are due to the presence of flavonoids. This not only provide characteristics feature to the flowers but helps in attracting pollinators for seed and spore germination(1). Flavonoids also shows remarkable effects on human and animal health.

*Corresponding author: Gajbhiye A.V.,

Department of Chemistry, MGV's Arts, Science and Commerce College, Surgana, Dist. Nashik.

Dixon and Pasinetti (2) have given detail information on flavonoids and isoflavonoids. Flavonoids are the low molecular weight compound which play an essential role in photosynthesizing cells (3). Flavonoids are hydroxylated phenolic substances which are synthesized by plants in response to microbial infection (4). Flavonoids has gained much importance due to its multidimensional health effects on human and animal health (5). Flavonoids plays several biochemical and antioxidant effects associated with various diseases such as cancer, Alzheimer's disease, atherosclerosis (6,7,8). Kumar S and Pandey has focused on the protective rolesof flavonoids against human diseases as well as their functions in plants (9).

Classification and Structure of various Flavonoids are as follows: Flavonoids are the part of the polyphenolic compounds and polyphenols have the record of having medicinal properties right from ancient times. These have medicinal use in Chinese and Ayurvedic medicines . Recently 4000 varieties of flavonoids have been identified (10). Basic structures of flavonoids are as follows: This structure contains 15-carbon atoms having two aromatic rings attached through a heterocyclic pyrene ring (B) (11). Generally, flavonoids contain basic skeleton i.e., C_6 - C_3 - C_6 with two aromatic rings and one heterocyclic ring mainly consisting of oxygen atom.

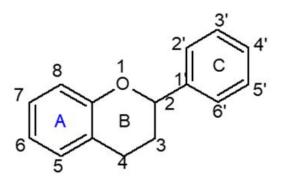


Fig. 1. Structure of Flavonoid

Flavonoids classification depends on the nature of B ring and degree of unsaturation (12) and it can be classified into six subclasses.

Flavanols:

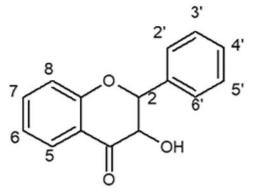


Fig. 2. Structure of Flavanols

It contains alpha hydroxy carbonyl group. It acts as building blocks of proanthocyanins. Flavanol's which have been frequently used are Kaempferol, Quercetin, Myricetin and Fisetin. These have difference in no. and position of hydroxyl group. Medicinally, it acts as antioxidant potential which reduces risk of vascular disease. Mostly, flavanols' are rich tea and red wine apart from fruits and vegetables.

Flavanone:

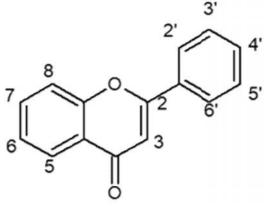


Fig: 3. Structure of Flavanone

It contains α , β –unsaturated carbonyl group. It acts as antioxidant, anti-inflammatory, blood lipid-lowering and cholesterol-lowering agents. These are also called as dihydroflavones. Flavanones are present in peel of citrus fruits and gives bitter taste to the juice. Over the past 15 years, the number of flavanones has significantly increased (13).

Flavones

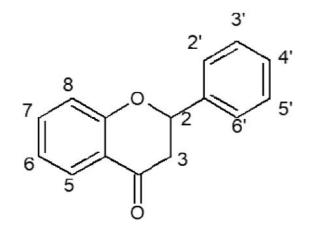


Fig. 4. Structure of Flavone

It contains ketonic group. Flavones which are used commonly are Luteolin, Apigenin and Tangeretin, Nobiletin and Sinensetin (14) depends on position and no. of hydroxyl groups. Flavones are commonly occurring in red peppers, mint, gingkgo bilola, chamomile.

Isoflavones:

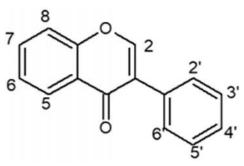


Fig: 5 Structure of Isoflavones

It contains α, β –unsaturated carbonyl group and presence of other aromatic ring at -position. It occurs mostly in soyabeans and other leguminous plants. Isoflavonoids are also found in microbes (15).Commonly used isoflavones are Genistein and Daidzein are known because of their oestrogenic activity in certain animal models.

Flavan-3-ol:

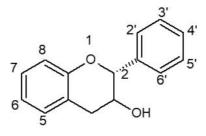


Fig. 6. Structure of Flavan-3-ol

It contains pyrene ring having hydroxyl group at 3-position attaching two aromatic rings. Commonly used flavan-3-ols are Catechin, Epicatechin and Epigallocatechin. It occurs abundantly in bananas, apples, blueberries, peaches and pears. **Biological Significance of Flavonoids**: Flavonoids shows various biological properties because of their chemical structures (16,17). It acts as anti-inflammatory, antiviral, anticancer, anti-diabetics, cytotoxic and antiulcer.

Anti-bacterial activity: In response to microbial infection, plants are able to synthesize flavonoids which acts as effective antimicrobial substances against a wide variety of microorganisms. Galangin, Flavone, Apigenin and Flavonol glycosides, Chalcones and flavanones shows potent antimicrobial activities (3).

Anti-cancer activity: Flavonoids exhibit anticancer activity because of their multiple molecular mechanisms of action. It stimulates initiation and promotional stages of the carcinogenicity. Polyphenolic compound like phenolic acids, anthocyanidins, tannins and flavonoids show a broad spectrum of pharmacological activities (18,19).

Anti-viral activity: It shows antiviral activity as it has an ability to inhibit various enzymes associated with the life cycle of viruses. Flavon-3-ol shows anti-HIV property. Naringin, Hesperetin and Quercetin shows anti-dengue activity (20).

Anti-inflammatory activity: Inflammation occurs when body tissues responses to tissue injury, pathogen infection, damaged cells, molecular mediators. In this process, immune cells from blood vessels migrates and releases chemical mediators at the site of tissue damage. Quercetin, Hesperidin and Luteolin shows anti-inflammatory property.

Anti-oxidant Activity: Flavonoids act as antioxidants and thus inhibit the factors of disease causing. Some of the antioxidant acts as free radical scavenging [21]. Arrangement of functional group about the nuclear structure decides the antioxidant activity.[22]. Antioxidants are those compounds which protect human, animal and plant cells against the damage effect of free radicals.

CONCLUSION

Flavonoids are the compounds which occurs naturally in plants and fruits. Also, flavonoids play important role in the prevention of many diseases. Flavonoids are the phytochemical compounds which interact with the large number of cellular targets viz. antibacterial, anti-cancer, antiviral, anti-inflammatory. Thus, we tried to review the flavonoids and its various biological activities. It also brings the importance of sources which are rich in flavonoids. Hence helpful to bring out the importance of flavonoids in day-to-day life.

Conflict of interest: The author(s) declare no potential conflicts of interest with respect to the research, authorship, and/or publication of this article.

Funding: The author(s) received no financial support for the research, authorship, and/or publication of this article.

- Flavonoids as important moiety
- **Biological** activity
- Pharmaceutical science

REFERENCES

- 1. Griesbach, R. 2005. Biochemistry and genetics of flower colour. Plant Breed Rev., 25:89-114
- Dixon, R., Pasinetti, G. 2010. Flavonoids and isoflavonoids: from plant biology to agriculture and neuroscience. Plant Pbysiol, 154:453-457.
- 3. Cushhnie, TPT and Lamb, AJ. 2005. Antimicrobial activity of flavonoids, International Journal of Antimicrobial Agents. 25:343-356.
- 4. Dixon, RA., Dey, PM., Lamb, CJ. 1983. Phytoalexins: enzymes and molecular biology. Advances in enzymology and related areas of molecular biology, 55:1-136.
- Nijveldt, RJ., Van Nood, E., Van Hoorn, DE., Boelens, PG., Van Norren, K. and Van Leeuwen, PA. 2001. Flavonoids: a review of probable mechanism of action and potential applications. Am. J. Clin. Nutr., 74(4):418-25.
- Burak, M. and Imen, Y. 1999. Flavonoids and their antioxidant properties. Turkiyeklin Tip Bilderg, 19:296-304.
- 7. Ovande, C, Hernandez, D and Hernandez, E. 2009. Chemical studies of anthocyanins: a review, Food Chem, 113:859-871.
- Lee, Y., Yuk, D. and Lee J. 2009. Epigallocatechin-3gallate prevents lipopolysaccharide-induced elevation of amyloid generation and memory deficiency, Brain Res., 1250:164-174.
- Kumar, S., Pandey, AK. 2013. Chemistry and biological activities of flavonoids: an overview., Scientific World Journal,162750.
- Middleton, EJ. 1998. Effect of plant flavonoids on immune and inflammatory cell function., Advances in Experimental Medicine and Biology, 439:175-182.
- 11. Kuhn au, J. 1976. The flavonoids. A class of semi essential food components: their role in human nutrition. World Rev. Nutr. Diet, 24:117-191.
- Graf, B., Milbury, P. and Blumberg, J. 2005. Flavonols, Flavones, Flavanones and Human Health: Epidemiological Evidences, Journal of Medicinal Food, 8:281-290.
- Iwashina, T. 2013. Flavonoid properties of five families newly incorporated into the order Caryophyllales (Review), Bul. Natl. Mus. Nat. Sci., 39:25-51.
- 14. Manach, C., Scalbert, A., Morand, C., *et al* 2004. polyphenols: food sources and bioavailability., Am. J Clin. Nutr, 79:727-747.
- 15. Matthies, A., Clavel, T., Gutschow, M., *et al* 2008. Conversion of daidzein and genistein by an anaerobic bacterium newly isolated from the mouse intestine, Appl. Environ. Microbial, 74: 4847-4852.
- Vessel, M., Hemmeti, M. and Vasei, M. 2003. Antidiabetic effects of quercetin in streptozocin-induced diabetic rats., Comp. Biochem. Physiol, 135:357-364.
- 17. Ghasmzadeh, A. and Jaafar, HZE. 1986. Anticancer and antioxidant activities of young Malaysian ginger (Zingiber officinale Roscoe) varieties grown under a different CO2concentration., Jour. Med. Plant Res., 5:3247-3255.
- Namiki, M. 1990. Antioxidant/antimutagens in food. Critical Reviews in Food Sciences and Nutrition, 29(4):273-300.
- Nagendra Prasad, K., Xie, H. and Hao, J. 2010. Antioxidant and anticancer activities of 8-hydroxyproralen isolated from wampee, Peel. Food Chemistry, 118(1):62-66.

- 20. Zardi, K., Teoh, BT., Sam, SS., Wong, PF., Mustafa, MR. and Abubakar, S. 2011. Antiviral activity of four types of bioflavonoid against virus type-2., Vir. Jour., 8:560.
- 21. Zhang J., Wu, Y. and Zhao X. 2014. Chemo preventive effect of flavonoids from Organ fruit against cancer cell proliferation and migration, J. Funct. Foods, 10:511-519.
- 22. Kukic J., Petroric C. and Niketic.2006. Antioxidant activity of four endemic. Strachys taxa Biol Pharmaceut Bull., 29:725-729.
