



International Journal of Current Research Vol. 7, Issue, 09, pp.20193-20203, September, 2015

## **REVIEW ARTICLE**

# A SILENT KILLER HCV (HEPATITIS C VIRUS) IN INDIA: A REVIEW OF PREVALENCE FROM ALL AVAILABLE DATA

<sup>1</sup>Priya Madan Yabaji, \*,<sup>1</sup>Dr. Aruna Shankar kumar and <sup>2</sup>Dr. Kanjaksha Ghosh

<sup>1</sup>Department of Transfusion Transmitted Diseases, National Institute of Immunohaematology (ICMR), Mumbai, India

<sup>2</sup>Former - Director of National Institute of Immunohaematology (ICMR), Mumbai, India

#### ARTICLE INFO

#### Article History:

Received 15<sup>th</sup> June, 2015 Received in revised form 18<sup>th</sup> July, 2015 Accepted 10<sup>th</sup> August, 2015 Published online 16<sup>th</sup> September, 2015

## Key words:

Hepatitis C virus, HCV, Seroprevalence.

## **ABSTRACT**

This article reviews the prevalence of and factors associated with HCV infection in Indian population. Total 109 different studies were included in this study. Literature search was done by using keywords 'hepatitis C virus prevalence in India', 'HCV and India', 'hepatitis and India' through electronic databases like Pubmed, Google Scholar. Blood donors constituted the largest data of 15,61,371 individuals. The frequency was highest in injecting drug users i.e. 51.22 % (95% CI: 50.80 – 51.64). The frequency in multitransfused thalassemics and haemophiliac cases was 22.78 % (95% CI: 22.00–23.55) and 14.38 % (95% CI: 13.21 – 15.55) respectively. The frequency in pregnant women was 1.07% (95% CI: 0.983 - 1.017). The frequency due to sexual transmission and haemodialyis was 5.82% (95% CI: 5.646 - 5.994) and 4.73% (95% CI: 4.33 – 5.13) respectively. The serofrequency in communities and hospital –based population was 8.03% (95% CI: 7.75 – 8.30) and 0.45% (95% CI: 0.43 – 0.47) respectively. The frequency in liver disease patients was 19.71 (95% CI: 19.24 – 20.18). This study reviewed HCV seroprevalence among different groups from India which would help to identify high prevalence areas and to introduce the most effective measures to prevent its further transmission and the necessary awareness of this silent epidemic.

Copyright © 2015 Priya Yabaji et al. This is an open access article distributed under the Creative Commons Attribution License, which permits unrestricted use, distribution, and reproduction in any medium, provided the original work is properly cited.

*Citation:* Priya Madan Yabaji, Dr. Aruna Shankarkumar, and Dr. Kanjaksha Ghosh, 2015. "A silent killer HCV (Hepatitis C virus) in India: A Review of prevalence from all available data", *International Journal of Current Research*, 7, (9), 20193-20203.

## INTRODUCTION

Hepatitis C caused by HCV (hepatitis C virus) is a liver disease an emerging health problem in developing countries. Hepatitis C has been called a viral time bomb by WHO (World Health Organisation). HCV infects 3% of the world population and its prevalence in our country is about 1 - 1.5% (Sievert et al., 2011). HCV has been described as a silent killer as it remains asymptomatic for almost 2-3 decades. Approximately 20-30% infected cases automatically resolve the virus and remaining 75-80% of cases lead to chronic hepatitis. The treatment available for hepatitis C is expensive with severe side-effects. Unlike HBV (hepatitis B virus) there is no vaccine available against HCV. The global epidemiology of HCV is well established. The epidemiology of HCV infection in India is ill-defined and has not been studied systematically. In India, mandatory screening of blood for Hepatitis C was made effective in 2001 under the National Blood Policy.

\*Corresponding author: Dr. Aruna Shankarkumar,

Department of Transfusion Transmitted Disease, National Institute of Immunohaematology (ICMR), Mumbai, India.

This review summarizes an overview of HCV as an emerging infection, its transmission pattern and the need to create public awareness to decrease the future burden of HCV infection in India. The risk factors most frequently cited as accounting for the bulk of HCV transmission worldwide are blood transfusions, injection drug use, and unsafe therapeutic injections. Most of the available Indian data on HCV pertains to blood donors probably because for reasons of convenience and lack of awareness. Because of paucity in available data, little attention is given to hepatitis C infection in India. We therefore set out to review available data on HCV in India to determine its prevalence, transmission modes and disease burden. Collection and comparing this data across our country will create awareness and the need to set priorities for its prevention. This will be the first review from India highlighting HCV prevalence in various population groups.

## **MATERIALS AND METHODS**

## Search strategy

Articles were searched for by using keywords: hepatitis C virus prevalence in India, HCV and India, hepatitis and India,

HCV in multitransfused Indian population, HCV in injecting drug users (IDUs), HCV in blood donors, sexual transmission of HCV, HCV due to haemodialysis, HCV in pregnant women, HCV in hospital-based population and HCV in liver diseases in India through electronic databases like Pubmed, Google Scholar. Total 109 different articles/abstracts/reports published were included in this study.

## **Analysis**

We have grouped all data in ten categories based on the type of population studied i.e. 1) blood donors, 2) communities, 3) hospital-based population, 4) liver diseases, 5) thalassemia cases 6) haemophilia cases, 7) pregnant women, 8) sexual transmission, 9) haemodialysis cases, 10) Injection drug users. The weighted arithmetic mean of each category was calculated by using the formula:

$$\bar{x} = \frac{\sum_{i=1}^{n} w_i \cdot x_i}{\sum_{i=1}^{n} w_i}.$$

The weights  $w_{\bar{i}}$  represent the sizes of the different samples. Standard error of mean was calculated by using the formula

$$SE_{\bar{x}} = \frac{s}{\sqrt{n}}$$

Results of each population group are presented in the form of mean  $\pm$  SE with 95% confidence interval.

## **HCV** prevalence in various groups

#### **Blood banks**

Blood donors constituted the maximum data and population of this study. Data of 15,61,371 blood donors were gathered. Maximum studies published related to blood bank donors were from Karnataka state. We reviewed 51 published articles on HCV prevalence among blood bank donors across all states of India (Table 1).

## Maharashtra

Seven published papers from Maharashtra were reviewed from regions like Marathwada, Pune, Ahmednagar, Nagpur etc. Unfortunately, we did not find any published article of HCV prevalence of blood donors from Mumbai, capital of Maharashtra. The overall frequency of HCV infection was found to be 0.27% (95% CI: 0.268 – 0.272) in 2,24,000 donors (Deshpande *et al.*, 2012; Giri *et al.*, 2012; Bembde *et al.*, 2012; Kumar *et al.*, 2013; Sastry *et al.*, 2014; Dakshayani *et al.*, 2014; Bobde *et al.*, 2015).

#### Karnataka

Total eleven papers were reviewed from Karnataka state. The frequency of HCV infection in this state was found to be 0.03% (95% CI: 0.029 – 0.031) in 1,70,372 donors (Kumari et al., 2011; Kulkarni et al., 2012; Zulfikar et al., 2012; Das et al., 2012; Lathamani et al., 2013; Begum et al., 2013; Pawale et al., 2013; Bommanahalli et al., 2014; Dheemantha et al., 2014; Patil et al., 2014; Anand et al., 2015).

Table 1. Seroprevalence of HCV among blood donors

.No	Publication year	Duration of study	Location	Sample size (n)	Anti-HCV (%)	Reference
			Maharashtra			
1.	July-Dec.2012	Jan-2007 to Dec-2011	Marathwada	1,04,925	0.18%	2
2.	2012	Jan-2009 to Dec-2010	Ahmednagar	5,661	0.74%	2 3
3.	2013	Jan 2007 to Dec-2011	Aurangabad	10,549	25 (0.2%)	4
4.	2013	Jan-2008 to Dec- 2012.	Wardha	28621	0.28%	5
5.	April-2014	Aug -2008 to Aug- 2013.	Medical school, Pune	13,078	1.23 %,	6
6.	2014	Jan-2006 to Dec-2012	Pimpri, Pune	17976	0.2%	7
7.	Jan-2015	Jan- 2010 to June -2014	Nagpur	43190	0.16%	8
		Total	C1	2,24,000	0.27% (95% CI: 0	.268-0.272)
			Karnataka		`	,
8.	July-2011	Jan 2006 – Dec 2010	Mysore	33,658	0.13%	9
9.	2012	Jan-2005 to Dec 2009	Bellary	19,135	0.35%	10
10.	Dec-2012	Jan- 2008 to Dec- 2011	Mangalore	25633	0.08%	11
11.	2012	Jan-2006 to Dec-2010	Kolar	25,341	0.22%	12
12.	2013	Jan-2008 to March- 2010	Mangalore	14259	0.098%	13
13.	2013	2003 to 2012	Gulbarga	7066	0.21%	14
14.	Dec-2013	Jan 2009- Dec 2010.	Bagalkot	6008	0.366 %	15
15.	2014	Jan-2005 to Dec-2009	Central Karnataka	19,413	0.1%	16
16.	Oct 30, 2014	Jan-2013 to Dec-2013	Bangalore	3910	0%	17
17.	Nov-2014	July 2011 to Dec-2013	Vijaypur	7, 018	0.74%	18
18.	2015	Jan -2008 to March- 2010	Shimoga	8931	0.033%	19
		Total	C	1,70,372	0.03% (95% CI: 0.	029- 0.031)
			Gujarat		`	,
19.	2012	Jan-2006 to Aug-2011	Baroda	10386	0.16%	20
20.	Feb-2013	Jan- 2002 to Dec -2010	Jamnagar	1,07,560	0.26%	21
21.	May 2013	Jan-2009 to Nov- 2011	Vadodara	27,407	0.21%	22
22.	Dec.13	Jan-2006 to July -2013	Ahmedabad	92,778	0.108%	23
23.	Apr.14	Jan-2013 to Dec-2013.	Rajkot	10,788	0.074%	24
	r	Total	·9	2,48,919	0.08% (95% CI: 0	.08- 0.08)
			Rajasthan	, -,-		,
24.	2012	2007-2010	Sri Ganganagar, Rajasthan	21,399	0.82%	25
			New Delhi	,		
25.	Jan-2011	2005-2009	AIIMS	94,716	0.57%	26

Continue.....

26.	August-2014	Jan -2009 to June -2012 Total	Safdarjung Hospital	95,185 1,89,901	0.7% 0.64% (95% CI:0	27 64- 0 64)
		Total	Punjab & Haryana	1,09,901	0.0470 (9370 C1.0	.04- 0.04)
27.	March 2002	_	Ludhiana	21014	1.5%	28
28.	2004	Jan- 2001 to Oct- 2003	Ludhiana	44064	1.09%	29
29.	2004	June -2001 to Jan 2002	Chandigarh	16,250	0.44%	30
30.	2010	Oct-2002 to April -2006	Southern Haryana	5849	1%	31
31.	Aug-2012	Jan-2005 to June 2011	Vallah, Amritsar,	35793	1.38%	32
31.	Aug-2012	Total	vanan, Aminsai,	1,22,970	1.15% (95% CI: 1	
		Total	Uttar Pradesh & Uttarakhand	1,22,970	1.13% (93% Cl. 1	.146–1.132)
32.	Mar 2008	1997-2005	Kanpur	115073	0.4%	33
33.	2013	2008 to 2012	Kumaon region of Uttarakhand	27125	0.4%	33
33. 34.	Jan 2014	Jan-2008 to Dec- 2012	Lucknow		1.43%	35
34. 35.	Jan 2014 Jan 2014		Lucknow Srinagar, Uttarakhand	192,348 7884	0.2%	35 36
		Jan- 2007 to Dec-2011				
36.	Aug-2014	Jan- 2013 to Dec -2013	western Uttar Pradesh	28,395	1.02%	37
		Total	CI I wi I	3,70,825	0.995% (95% CI: 0	.993– 0.997
			Chhattisgarh	40.505	0.00/	• •
37.	2014	Nov- 2009 to May- 2011	Jagdalpur, Chhattisgarh Madhya Pradesh	10,582	0.20%	38
38.	2015	Jan- 2010 to Dec- 2014	Rewa	29, 540	0.33%	39
			Jammu			
39.	2013	Jan- 2008 to Dec	Jammu	96,705	0.19%	40
			Kerala			
40.	2002	1994-1999	Trivandrum	31942	1.4%	41
41.	2012	Nov to Dec-2010	Thiruvananthapuram	5 004	0.4%	42
		Total	1	36,946	0.18% (95% CI : 0	0.17- 0.19)
			Sikkim			,
42.	January 2010	2001-2008	Gangtok, Sikkim	3735	0.27%	43
	· · · · · · · · · · · · · · · · · · ·		Andhra Pradesh & Telangana	-,	*,,*	
43.	2010	Jan 2004 to Dec 2009	Amalapuram, Andhra Pradesh.	8067	0.84%	44
44.	2012	2004 to 2010	Bommakal, Telangana	6939	0.14%	45
45.	July 2014	Jan-2009 to Dec-2013	Secunderabad	39780	0.51%	46
٦٥.	July 2014	Total	Secundential	54,786	0.51% (95% CI: 0.	
		Total	Tamil Nadu	54,760	0.5170 (5570 C1. 0.	307- 0.313)
46.	2000		Madurai			47
47.	April-2012	-	Vellore			48
47.	Aprii-2012	- Total	venore	5,139	0.59% (95% CI:	
		Total	Orissa	3,139	0.39% (93% CI.	0.38- 0.6)
40	2002			1.41	2.120/	40
48.	2002	- 2005	Cuttack	141	2.12%	49
49.	2008	June to Dec-2005	Cuttack	3623	1.98%	50
		Total	W D	3,764	1.99% (95% CI: 1.º	98/- 1.993)
50	2012	01.01.2007 / 21.12.2000	West Bengal	44.172	1 (20/	<i>-</i> -
50.	2012	01.01.2007 to 31.12.2008	Kolkata	44,173	1.62%	51
51.	2014	Jan- 2011 to Dec- 2011	Kolkata	24320	0.59%	52
		Total		68,493	1.25% (95% CI : 1	.245-1.255)

## Gujarat

Five papers reviewed from this state showed the overall HCV infection frequency of 0.08% (95% CI) in 2,48,919 blood donors (Jasani *et al.*, 2012; Mehta *et al.*, 2013; Patel *et al.*, 2013; Shah *et al.*, 2013; Dhruva *et al.*, 2014).

## Rajasthan

One study from Sri Ganganagar, Rajasthan showed HCV prevalence of 0.82% in 21,399 blood donors (Sabharwal *et al.*, 2012).

## New Delhi

Two papers reviewed from this region showed the frequency of about 0.64% (95% CI: 0.64 - 0.64) in 1,89,901 blood bank donors (Meena *et al.*, 2011; Dogra *et al.*, 2014)

## Punjab and Haryana

Five published papers showed the overall serofrequency of 1.15% (95% CI: 1.148 – 1.152) among 1,22,970 blood donors (Gupta *et al.*, 2002; Gupta *et al.*, 2004; Thakral *et al.*, 2006; Arora *et al.*, 2010; Kaur *et al.*, 2012).

## **Uttar Pradesh and Uttarakhand**

Five published papers showed the overall serofrequency of 0.995% (95%CI: 0.993– 0.997) in 3,70,825 donors (Jaiswal *et al.*, 2007; Rawat *et al.*,2013; Chandra *et al.*, 2014; Sethi *et al.*, 2014; Chaudhary *et al.*, 2014).

## Chattisgarh

One study showed HCV frequency of 0.20% among 10,582 blood donors (Kumar *et al.*, 2014).

#### Madhya Pradesh

One study showed HCV frequency of 0.33% among 29,540 blood donors (Singh *et al.*, 2015).

## Jammu

One study showed HCV frequency of 0.19% among 96,705 blood donors (Sidhu *et al.*, 2013).

## Kerala

Two published papers from this state showed the HCV serofrequency of 0.18% (95% CI: 0.17-0.19) among 36,946 blood donors which was the lowest among all other states (Mathai *et al.*, 2002; Anjali *et al.*, 2012).

#### Sikkim

One study showed HCV frequency of 0.27% among 3,735 blood donors (Adhikari *et al.*, 2010).

## Andhra Pradesh and Telangana

Three articles published showed the overall serofrequency of about 0.51% (95% CI: 0.507 – 0.513) among 54,786 blood donors (Bhawani *et al.*, 2010; Leena *et al.*, 2012; Reddy *et al.*, 2014).

## Tamil Nadu

Two published papers from Madurai and Vellore were reviewed which showed the HCV serofrequency of 0.59% (95% CI: 0.58– 0.6) in 5,139 donors (Chandrasekaran *et al.*, 2000; Gowri *et al.*, 2012).

#### Orissa

Two published papers from Orissa showed the maximum HCV serofrequency of 1.99% (95% CI: 1.987– 1.993) among 3,764 blood bank donors (Mishra *et al.*, 2002; Panda *et al.*, 2008).

4,967 individuals which shows very limited information is available about HCV prevalence in general population of India(Phukan *et al.*, 2001; Chowdhury *et al.*, 2003; Uppal *et al.*, 2009; Verma *et al.*, 2014). The serofrequency of HCV infection was found to be highest in a community from Haryana i.e 22.3% followed by a study in Changlang district of Arunachal Pradesh (Table 2). The mean serofrequency in this group was 8.03% (95% CI: 7.75 – 8.30).

#### Seroprevalence of HCV in hospital based population

Seven studies in total were reviewed regarding seroprevalence of HCV in hospital based population spanning a period from 2003 to 2014 (Table 3). These studies covered 31,662 cases and the serofrequency in this group ranged from 0.04% in Andhra Pradesh to 4.8% in Pondicherry (Bhattacharya *et al.*, 2003; Sharma *et al.*, 2007; Sood *et al.*, 2010; Ramana *et al.*, 2013; Vani *et al.*, 2014; Patil *et al.*, 2014; Rajani *et al.*, 2014). The overall serofrequency in this group was 0.45% (95% CI: 0.43 – 0.47).

## Seroprevalence of HCV in Liver Diseases

Four studies dealing with the frequency of HCV among patients with liver diseases were found (Table 4). These studies covered 2,941 patients over a period of 4 years from

Table 2. Seroprevalence of HCV in communities

S.No	Author	Year	Place	Sample size (n)	Anti HCV (%)	Reference
1.	Phukan et al.	2001	North East India	76	7.89%	53
2.	Chowdhury et al.	2003	West Bengal	2973	0.87%	54
3.	Uppal	2009	urban slum of Northern India.	288	1.15%	55
4.	Verma et al.	2014	Haryana	1630	22.3%	56
		Total	-	4,967	8.03% (95% CI: 7.75 – 8.30)	

Table 3. Seroprevalence of HCV in hospital based population

S. No	Author	Year	Place	Sample size (n)	Anti HCV(%)	Reference
1.	Bhattacharya S et al.	2003	Pondicherry	661	4.8%	57
2.	Sharma R. et al	2007	Jaipur, Rajasthan	4014	1.7%	58
3.	Sood S et al.	2010	Jaipur, Rajasthan	1392	0.28%	59
4.	Ramana K et al.	2013	Karimnagar, Andhrapradesh	16796	0.04%	60
5.	G. Vani et al.	2014	Puducherry	1226	0.16%	61
6.	Patil S et al.	2014	Karad, Maharashtra	7373	0.38%	62
7.	Rajani M et al.	2014	New Delhi	200	1.5%	63
		Total		31,662	0.45 ( $95%$ CI = $0.4$	3 - 0.47

Table 4. Seroprevalence of HCV in Liver Disease

S.No	Author	Year	Place	Sample size (n)	Anti HCV(%)	Reference
1.	Chakravarti A et al.	2005	Delhi	132	25.75%	64
2.	Chaudhuri S et al.	2005	Kolkata	2640	19.05%	65
3.	Arora U et al.	2007	Amritsar	100	13%	66
4.	Saravanan et al.	2008	Chennai	69	43%	67
		Total		2,941	19.71 (95% CI =19.24	-20.18)

## West Bengal

Two published papers from Kolkata showed the maximum HCV serofrequency of 1.25% (95% CI: 1.245– 1.255) among 68,493 blood bank donors (Sinha *et al.*, 2012; Karmakar *et al.*, 2014).

## Seroprevalence of HCV in communities

Only four studies from 2001 to 2014 were found focusing on HCV seroprevalence in different communities covering only

2005- 2008 (Chakravarti *et al.*, 2005; Chaudhuri *et al.*, 2005; Arora *et al.*, 2007; Saravanan *et al.*, 2008). HCV serofrequency in this group ranged from 13-43%, with an overall prevalence of 19.71 (95% CI: 19.24 – 20.18).

## Seroprevalence of HCV in Thalassemia patients

Thirteen studies dealing with seropositivity of HCV in multitransfused thalassemic cases were reviewed spanning a period of 13 years from 2001 to 2013 (Jaiswal *et al.*, 2001;

Mishra et al., 2004; Mathur et al., 2007; Grewal et al., 2007; Shah et al., 2010; Shah et al., 2011; Vidja et al., 2011; Bhavsar et al., 2011; Madhusudhan et al., 2012; Oza et al., 2012; Jain et al., 2012; Makroo et al., 2013; Bandyopadhya et al., 2013). The frequency in this group ranged from 1.90% in West Bengal to 59.4% in Punjab (Table 5). The overall serofrequency in this group was 22.78% (95% CI: 22.00 – 23.55).

## Seroprevalence of HCV in haemophilia patients

Only three studies focused on seroprevalence of HCV in haemophilia patients (Table 6). These studies spanned a period of 15 years and covered only 368 haemophilia patients (Ghosh *et al.*, 2000; Mittal *et al.*, 2013; Kobal *et al.*, 2014). The serofrequency in this group ranged from 2% to 23.9% with the overall frequency of 14.38 % (95% CI: 13.21 – 15.55).

## Seroprevalence of HCV due to sexual transmission

Only four studies dealing with HCV seroprevalence due to sexual transmission spanning a period of eight years from 2005 to 2013 were reviewed (Table 8). These studies covered only 1,145 cases (Joyee *et al.*, 2005; Anvikar *et al.*, 2009; Barua *et al.*, 2012; Desai *et al.*, 2013). The overall serofrequency in this group was 5.82 % (95% CI: 5.646 -5.994).

#### Seroprevalence of HCV in Haemodialysis cases

Seven studies focused on prevalence of HCV among patients with chronic kidney failure on haemodialysis (Table 9). These studies spanned a period of 10 years covering 2,429 patients and the seroprevalence in this group ranged from 1.11 to 27.7% (Reddy *et al.*, 2005; Reddy *et al.*, 2005; Jasuja *et al.*, 2009, Dholakia *et al.*, 2013; Kosaraju *et al.*, 2013; Chigurupati *et al.*, 2014; Hegde *et al.*, 2014). Overall serofrequency in this group was 4.73 (95% CI: 4.33 – 5.13).

Table 5. Seroprevalence of HCV in thalassemic patients

S. No	Author	Year	Place	Sample size (n)	Anti HCV(%)	Reference
1.	Jaiswal <i>et al</i> .	2001	Central India	104	21%	68
2	Mishra et al.	2004	Delhi	47	13%	69
3	Mathur M et al.	2007	Sion, Mumbai	126	43.65%	70
4	Grewal et al.	2007	Punjab	116	59.4%	71
5	Shah N et al.	2010	Ahmedabad, Gujarat	142	45%	72
6	Shah H et al.	2011	Ahmedabad, Gujarat	163	23.31%	73
7	Vidja et al	2011	Jamnagar, Gujarat	200	2%	74
8	Bhavsar H et al.	2011	Ahmedabad, Gujarat	100	18%	75
9.	Madhusudhan K et al.	2012	Chennai	30	32%	76
10.	Oza et al.	2012	Saurashtra region	193	7.8%	77
11	Jain R et al.	2012	Ahmedabad	96	25%	78
12	Makroo et al.	2013	Delhi	462	23.1%	79
13	Bandyopadhyay U et al.	2013	Rural West Bengal	124	1.90%	80
		Total	-	1,903	22.78% (95% CI: 22	.00 -23.55)

Table 6. Seroprevalence of HCV in haemophilia patients

S.No	Author	Year	Place	Sample size (n)	Anti HCV(%)	Reference
1.	Ghosh K et al.	2000	West India	188	23.9%	81
2.	Mittal M et al.	2013	Ahmedabad	80	7.5%	82
3.	Kobal M et al.	2014	Jaipur,Rajasthan	100	2%	83
		Total		368	14.38 (95% CI = 13.	21 - 15.55)

Table 7. Seroprevalence of HCV among Pregnant women

S.No	Author	Year	Place	Sample size (n)	Anti HCV(%)	Reference
1.	Kumar A et al .	2007	North India	8130	1.03%	84
2.	Rudrapathy Parthiban et al.	2009	Chennai	3115	0.6%	85
3.	Sood Ajit et al.	2012	North India	488	1.6%	86
4.	Mehta et al.	2013	Jamnagar ,Gujarat	1038	0.19%	87
5.	Goyal LD et al.	2014	Punjab	1412	2.8%	88
		Total		14,183	1.07% (95% CI: 0.98	83-1.017)

## **Pregnant women**

Five studies dealing with the serofrequency of HCV among pregnant women were found (Table 7). These studies spanned a period of 7 years from 2007 to 2014 consisting of 14,183 cases (Kumar *et al.*, 2007; Parthiban *et al.*, 2009; Sood *et al.*, 2012; Mehta *et al.*, 2013; Goyal *et al.*, 2014). The frequency in this group ranged from 0.19 in Gujarat to 2.8% in Punjab. Two out of five studies were based on mother to child transmission of HCV showing 25-29% vertical transmission among HCV RNA-positive antenatal women. The overall serofrequency in this group was 1.07% (95% CI: 0.983 - 1.017).

## **IDUs**

Eleven studies were found regarding HCV seroprevalence in Injecting Drug users of our country (Table 10). These studies spanned a period of thirteen years from 2000 to 2013 consisting of 6,645 cases (Eicher *et al.*, 2000; Baveja *et al.*, 2003; Pal *et al.*, 2004; Sarkar *et al.*, 2006; Saraswathi *et al.*, 2007; Chelleng *et al.*, 2008; Solomon *et al.*, 2008; Mahanta *et al.*, 2008; Mehta *et al.*, 2010; Panda *et al.*, 2013; Basu *et al.*, 2013). The overall HCV serofrequency in this group was found to be highest i.e. 51.22% (95% CI: 50.80 – 51.64).

 $Table\ 8.\ Seroprevalence\ of\ HCV\ due\ to\ sexual\ transmission$ 

S.No	Author	Year	Place	Sample size (n)	Anti HCV(%)	Reference
1.	A G Joyee	2005	Chennai	143	4.2%	89
2.	Anupkumar R.	2009	Jabalpur	326	3.9%	90
3.	Barua P. et al	2012	Nagaland	426	9.6%	91
4.	Desai P et al.	2013	Mumbai	250	2.8%	92
		Total		1,145	5.82%( 95%	CI: 5.646 -5.994)

Table 9. Seroprevalence of HCV in Haemodialysis cases

S.No	Author	Year	Place	Sample size (n)	Anti HCV(%)	Reference
1.	Reddy GA et al.	2005	Hyderabad, Andhra Pradesh	134	5.9%	93
2.	Reddy A.K. et al	2005	Hyderabad, Andhra Pradesh	151	9.93%	94
3.	Jasuja S et al.	2009	Delhi	119	27.7%	95
4.	Dholakia P et al.	2013	Ahmedabad	100	4%	96
5.	K Kranthi et al	2013	Manipal, Karnataka	1710	1.11%	97
6.	Chigurupati P et al.	2014	Eluru, Andhra Pradesh	102	23.5%	98
7.	Hegde R et al.	2014	Mangalore, Karnataka	113	10.6%	99
	-	Total		2,429	4.73 ( 95% CI: 4.33	-5.13)

Table 10. Seroprevalence of HCV in IDUs

S.No	Author	Year	Place	Sample size (n)	Anti HCV (%)	Reference
1.	Eicher AD et al.	2000	Manipur	191	98%	100
2.	Baveja UK et al.	2003	Delhi	246	36.45%	101
3	Pal D et al.	2004	Kolkata	205	42.92 %	102
4	Sarkar K et al.	2004	West Bengal	228	47.7%	103
5	K Saraswathi et al.	2007	Mumbai	250	61.2 %	104
6	P.K. Chelleng et al.	2008	Mizoram	143	71.2%	105
7	Solomon S et al.	2008	Chennai	912	62.1 %	106
8	Mahanta Jagadish et al.	2008	3 states: Maharashtra(Mumbai and		Mumbai/Thane: 53%	107
	-		Thane), Manipur (Bishnupur and	2054	Bishnupur :56%	
			Churachandpur), Nagaland (Phek		Churachandpur :78%	
			and Wokha)		Phek : 5% Wokha:17%	
9	Mehta Shruti et al.	2010	Chennai	1158	55%	108
10	Panda S et al.	2013	Punjab	1155	49 %	109
11	Basu D et al.	2013	North India	103	46 %	110
		Tota	ıl	6,645	51.22% ( 95% CI=50.	80 - 51.64)

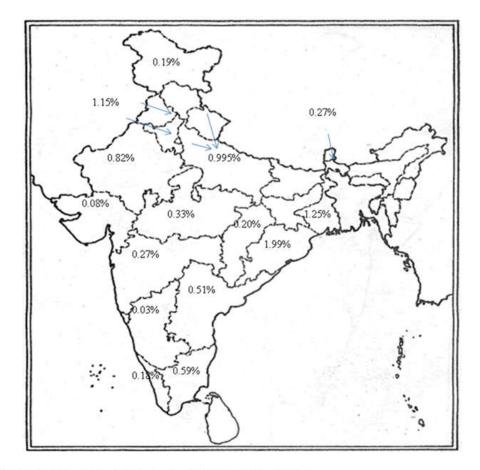
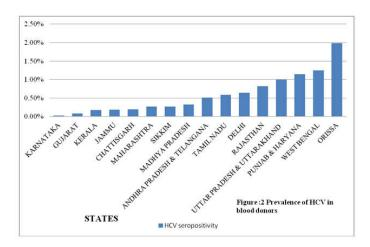
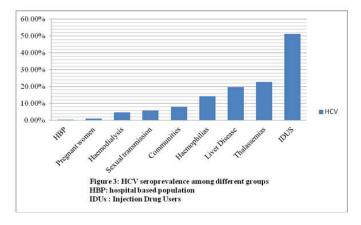


Figure 1: HCV prevalence in blood donors across different states of India

## **RESULTS**

Blood donors constituted the largest data of 15,61,371 individuals. The frequency was highest in injecting drug users i.e. 51.22 % (95% CI: 50.80 – 51.64). The frequency in multitransfused thalassemics and haemophiliac cases was 22.78 % (95% CI: 22.00–23.55) and 14.38 % (95% CI: 13.21 – 15.55) respectively. The frequency in pregnant women was 1.07% (95% CI: 0.983 - 1.017). The frequency due to sexual transmission and haemodialyis was 5.82% (95% CI: 5.646 - 5.994) and 4.73% (95% CI: 4.33 – 5.13) respectively. The serofrequency in communities and hospital –based population was 8.03% (95% CI: 7.75 – 8.30) and 0.45% (95% CI: 0.43 – 0.47) respectively. The frequency in liver disease patients was 19.71 (95% CI: 19.24 – 20.18).





# **DISCUSSION**

Blood donors constituted the maximum data. HCV seroprevalence among blood donors showed a varied range from 0.03% in Karnataka to 1.99% in Orissa which is very high of about approximately 70-fold increase in our populated country (Figure 2). Highly different variations in HCV seroprevalence was noted in blood donors across states and even in the same province. A single unit of blood or its components may be given to more than one recipient, will spread the disease rapidly. HCV prevalence studies in blood donors cannot be made generalised across entire population of the country. We could not find any large HCV community based epidemiological study carried out in our country except

for four small isolated studies covering only 4,967 individuals. India is the second most populous country in the world, large population based HCV prevalence studies needs to be encouraged.

Highest prevalence was found in Injecting Drug Users followed by multitransfused thalassemic cases suggesting the re-use of needles among IDUs and failure of proper screening of blood transfused to thalassemiacs. Literature suggests HCVis the main cause of morbidity and is more threatening than HBV hepatitis in multi-transfused cases due to greater risk of developing chronicity of liver disease.

## Conclusion

This study reviewed HCV seroprevalence among different groups from India. More studies needs to be undertaken regarding HCV prevalence in general population, haemophilia cases. Dialysis units need to re-work on strict measures to prevent transmission of HCV infection in haemodialysis patients. Once a patient is found to have hepatitis C, that patient needs to be counselled to reduce the risk of HCV transmission to others. However, from the scanty data presented, there is no doubt that HCV is a major health problem that requires greater attention in India. Nucleic Acid Test (NAT) should be adopted in blood banks to detect infection in donor window-period like in developed countries The treatment available against hepatitis C is expensive and has several side-effects. There is the necessity of the cooperation of media persons and the non-governmental organizations to fight the problems of HCV. There is need to improve efforts in diagnosis, management and prevention of HCV in India.

## **REFERENCES**

Adhikari, L., Bhatta, D., Tsering, D.C., Sharma, D.K., Pal, R., Gupta, A. 2010. Infectious disease markers in blood donors at Central Referral Hospital, Gangtok, Sikkim; Asian J Transfus Sci., 4(1): 41–42.

Ahmed Zulfikar, N., Umaru, K., Shreesha 2012 Seroprevalence of Transfusion Transmitted Infections among Blood Donors in Mangalore; *Medica Innovatica* Volume 1 Issue 2.

Anand, V, Bhaktha, G, Sridevi, V. 2015 Prevalence of HIV, HCV and HBV in blood donors among the population of Bhadravathi taluk, Karnataka, India; IJPCBS (1), 126-128 ISSN: 2249-9504.

Anjali, H, Issac, A., Anjali, M.R., Anish, T.S. 2012 Transfusion-transmissible infections among voluntary blood donors at Government Medical College Thiruvananthapuram, Kerala, India; *Asian J Transfus Sci* 6(1), 55–56.

Anvikar, A.R., Rao, V.G., Savargaonkar, D., Yadav, R., Bhondeley, M.K., Tiwari, B., Karkare, A., Luke, C., et al., 2009. Seroprevalence of sexually transmitted viruses in the tribal population of Central India; *International Journal of Infectious Diseases*; 13, 37-39.

Arora, D., Arora, B., Khetarpal, A. 2010. Seroprevalence of HIV, HBV, HCV and syphilis in blood donors in southern Haryana; *Indian Journal of Pathology and Microbiology* 53(2).

- Arora, U., Mann, A. 2007. Prevalence of Hepatitis B Virus, Hepatitis C Virus, and HIV in Patients of Chronic Liver Disease in Amritsar; *JIACM*, 8(1),29-31.
- Bandyopadhya, U., Kundu, D., Sinha, A., Banerjee, K., Bandyopadhyay, R., Mandal, T., Ray, D. 2013. Conservative management of Beta-thalassemia major cases in the sub-division level hospital of rural West Bengal, India. *Journal of Natural Science, Biology and Medicine*, Vol 4 Issue 1 Page 108-112.
- Barua, P., Mahanta, J., Medhi, G.K., Dale, J., Paranjape, R., Thongamba, G. 2012. Sexual activity as risk factor for hepatitis C virus (HCV) transmission among the female sex workers in Nagaland; *Indian J Med Res.*, 136 (Supplement) pp 30-35.
- Basu, D., Kumar, V., Sharma, A.K., Barnwal, P.K., Mattoo, S.K. 2013. Seroprevalence of anti-hepatitis C virus (anti-HCV) antibody and HCV-related risk in injection drug users in northern India: Comparison with non-injecting drug users; Asian Journal of Psychiatry, Volume 6 Issue 1 Pages 52–55.
- Baveja, U.K., Chattopadhya, D., Khera, R., Joshi, P.L. 2003. A cross sectional serological study of the co-infection Of hepatitis B virus, hepatitis C virus and Human Immunodeficiency virus amongst a cohort of IDUs at Delhi; *Indian Journal of Medical Microbiology*, 21 (4) 280-283.
- Begum, Z., Lateef, A.M., Shaik, G., Ruhi, S. 2013. Prevalence of Hepatitis B Virus, Hepatitis C Virus and Human Immunodeficiency Virus Is and Around Gulbarga: A Hospital Blood Bank Based 10 Year Study; RJPBCS Volume 4 Issue 3 Page No. 1289.
- Bembde, A.S., Mahajan, N.A., Bhale, C.P., Mulay, S. 2012. Prevalence of Transfusion Transmitted Viral Diseases among Blood Donors in MGM Medical College, Aurangabad, Maharashtr; *JKIMSU* Vol. 1 No. 2.
- Bhattacharya, S., Badrinath, S., Hamide, A., Sujatha, S. 2003. Seroprevalence of hepatitis C virus in a hospital based general population in South India; *Indian Journal of Medical Microbiologyvol* 21 Issue 1 page 43-45.
- Bhavsar, H., Patel, K., Vegad, M., Molly, M., Pandey, A., Asthana, A., Mistry, K. 2011. Prevalence of HIV, Hepatitis B and Hepatitis C infection in Thalassemia major patients in tertiary care hospital, Gujarat; NJIRM Vol. 2(3) eISSN-0975-9840 pISSN 2230 9969.
- Bhawani, Y., Rao, R., Sudhakar, V. 2010. Seroprevalence of transfusion transmissible infections among blood donors in a tertiary care hospital of Andhra Pradesh Biology and Medicine 2 (4) 45-48.
- Bobde, V., Parate, S., Kumbhalkar, D. 2015. Seroprevalence of viral transfusion transmitted infections among blood donors at a government hospital blood bank in central India; The Health Agenda Volume 3 Issue 1.
- Bommanahalli, B., Javali, R., Swamy, M.C.M., Gouda, K, K., Siddartha, K.P., Shashikala, 2014. Seroprevalence Of Hepatitis B And Hepatitis C Viral Infections Among Blood Donors Of Central Karnataka, India; *International Journal of Medical Science and Public Health* Vol 3 Issue 1.
- Chakravarti, A., Verma, V. 2005. Prevalence of Hepatitis C and B Viral Markers in Patients with Chronic Liver Disease: A Study from Northern India; *Indian Journal of Medical Microbiology* Volume 23 Issue 4 Page 273-274.

- Chandra, T., Rizvi, S.N.F., Agarwal, D. 2014. Decreasing Prevalence of Transfusion Transmitted Infection in Indian Scenario; The *Scientific World Journal* Volume 2014 Article ID 173939 4 pages.
- Chandrasekaran, S., Palaniappan, N., Krishnan, V., G Mohan, Chandrasekaran N 2000 Relative prevalence of hepatitis B viral markers and hepatitis C virus antibodies (anti HCV) in Madurai, south India; Indian J Med Sci Volume 54 Issue 7 Page 270-273.
- Chaudhary, V., Agrawal, V.K., Sexena, S.K., Upadhyay, D., Singh, A., Singh, S.P. 2014. Seroprevalence of common transfusion transmissible infections among blood donors in western Uttar Pradesh, India *International Journal of Medical Science and Public Health* Vol 3 Issue 11.
- Chaudhuri, S., Das, S., Chowdhury, A., Santra, A., Bhattacharya, S.K., Naik, T.N. 2005, Molecular epidemiology of HCV infection among acute and chronic liver disease patients in Kolkata, India; *Journal of Clinical Virology* 32 (1) ,38–46.
- Chelleng, P.K., Borkakoty, B.J., Chetia, M., Das, H.K., Mahanta, J. 2008. Risk of hepatitis C infection among injection drug users in Mizoram, India; *Indian J Med Res* 128 pp 640-646.
- Chigurupati, P., Subbarayudu, S., Babu, S. 2014. Study of incidence of hepatitis C virus infection in hemodialysis patients; *Annals of Tropical Medicine and Public Health* Volume 7 Issue: 3 Page: 167-170.
- Chowdhury, A., Santra, A., Chaudhuri, S., Dhali, G.K., Chaudhuri, S., Maity, S.G., Naik, T.N., Bhattacharya, S.K., *et al.*, 2003. Hepatitis C Virus Infection in the General Population: A Community-Based Study in West Bengal, India; Hepatology Vol. 37 No. 4.
- Dakshayani, P.P., Pradhan, P.M., Chaudhury, N. 2014 .Prevalence of Antibodies to Hepatitis C Virus in Voluntary Blood Donors: Are Women Better Donors?; *Journal of Clinical and Diagnostic Research* Vol-8(4) DC20-DC23.
- Das, S., Kumar, H. M.L. 2012. Viral Hepatitides among the Blood Donors in a Rural Based Hospital: A Five Year Study; *Journal of Clinical and Diagnostic Research* (Suppl-2) Vol-6(4) 619-622.
- Desai, P.S., Dutta, A., Shastri, J.S. 2013. Study on the HBV and the HCV Infections in Female Sex Workers and their Co-Infection with HIV; *Journal of Clinical and Diagnostic Research* Vol-7(2) 234-237.
- Deshpande, R.H., Bhosale, S., Gadgil, P.A., Sonawane, M. 2012. Blood Donors Status of HIV, HBV, HCV and Syphilis in this Region of Marathwada, India; JKIMSU Vol. 1 No. 2 ISSN 2231-4261.
- Dheemantha, P., Panchakshari, P.B.K., Sreelatha, R. 2014. Seroprevalence of transfusion transmitted diseases in voluntary donors in a tertiary care centre; *J of Evolution of Med and Dent Sci* Vol. 3 Issue 57 eISSN- 2278-4802 pISSN- 2278-4748.
- Dholakia, P., Dholakia, U. 2013. Hepatitis C virus infections and risk factors among Haemodialysis patients at Tertiary care hospital of India; *The Southeast Asian Journal of Case Report and Review* 2(5) 300-308.
- Dhruva, G.A., Agravat, A.H., Dalsania, J.D., Katara, A.A., Dave, R.G. 2014. Transfusion Transmitted Diseases/Infections among Blood donors in a Tertiary Care

- Hospital at Rajkot, Gujrat, India; International Research Journal of Medical Sciences, ISSN 2320 -7353 Vol. 2(4) 16 10
- Dogra, S., Gupta, O., Singh, M.S., Rawat, D.S. 2014. Seroprevalence of transfusion transmissible infections and coinfections among blood in a tertiary care hospital of the capital: three and half year study; *International Journal of Recent Trends in Science And Technology* Volume 12 Issue 1 pp 105-109 ISSN 2277-2812 E-ISSN 2249-8109.
- Eicher, A.D., Crofts, N., Benjamin, S., Deutschmann, P, Rodger, A.J. 2000. A certain fate: spread of HIV among young injecting drug users in Manipur, north-east India; AIDs Care 12(4) 497-504.
- Ghosh, K., Joshi, S.H., Shetty, S., Pawar, A., Chipkar, S, Pujari, V., Madkaikar, M., Pathare, A.V., et al., 2000. Transfusion transmitted diseases in haemophilics from western India; *Indian J Med Research*. 112,61-4.
- Giri, P.A., Deshpande, J.D., Phalke, D.B., Karle, L.B. 2012. Seroprevalence of Transfusion Transmissible Infections among Voluntary Blood Donors at a Tertiary Care Teaching Hospital in Rural Area of India; *Journal of Family Medicine and Primary Care* Volume 1 Issue 1.
- Gowri, V., Chandraleka, C., and Vanaja, R. 2012. The Current Seroprevalence of Hepatitis C Virus in a Tertiary Care Centre in Vellore, Tamil Nadu; *Indian J Community Med* 37(2) 137.
- Goyal, L.D., Kaur, S., Jindal, N., Kaur, H. 2014. HCV and pregnancy: prevalence, risk factors and pregnancy outcome in north Indian population: a case-control study; *J Obstet Gynaecol India* 64(5) 332-6.
- Grewal, A., Sobti, P. 2007. Prevalence of hepatitis B and C in thalassemic children in Punjab; Emothal Rivista Italiana di Medicina dell'Adolescenza Volume 5 n 3.
- Gupta, N., Kumar, V., Kaur, A. 2002. Seroprevalence of HIV, HBV, HCV and syphilis in voluntary blood donors; *Indian Journal of Community Medicine* Vol.XXVII No.1.
- Gupta, N., Kumar, V., Kaur, A. 2004. Seroprevalence of HIV, HBV, HCV and SYPHILIS in voluntary blood donors; *Indian J Med Sci* Vol. 58 No. 6.
- Hegde, R. and Boloor, R. 2014. Prevalence of hepatitis C virus among the haemodialysis patients in a tertiary care centre and its association with risk factors; *International Journal of Basic and Applied Medical Sciences* Vol. 4 (2) May-August pp. 146-148.
- Jain, R., Perkins, J., Johnson, S., Desai, P., Khatri, A., Chudgar, U., Choudhury, N. 2012. A prospective study for prevalence and/or development of transfusion-transmitted infections in multiply transfused thalassemia major patients; Asian J Transfus Sci 6(2) 151–154.doi: 10.4103/0973-6247.98919
- Jaiswal, P., Chitnis, D., Jain, A., Inamdar, S., Porwal, A., Jain, S. 2001. Prevalence of hepatitis viruses among multitransfused homogenous thalassaemia patients; *Hepatol Res* 19 (3) 247-253.
- Jaiswal, R., Khan, L., Jain, R., Agarwal, A., Singh SN 2007 Prevalence of HBV and HCV in blood donors in Kanpur during the period 1997 through 2005; *Indian J. Hematol. Blood Transfus* 23(3–4) 79–81.

- Jasani, J., Patel, V., Bhuva, K., Vachhani, A., Patel, H., Falleiro, J.J.J., 2012. Sero-prevalence of transfusion transmissible infections among blood donors in a tertiary care hospital; *Int J Biol Med Res* 3(1) 1423-1425.
- Jasuja, S., Gupta, A.K., Choudhry, R., Kher, V., Aggarwal, D.K., Mishra, A., Agarwal, M., Sarin, A., et al., 2009. Prevalence and associations of hepatitis C viremia in hemodialysis patients at a tertiary care hospital; *Indian J Nephrol* 19(2) 62–67.
- Joyee, A.G., Thyagarajan, S.P., Reddy, V., Venkatesan, C., Ganapathy M 2005 Hepatitis B and C viral infections among STD clinic patients in India; Sex Transm Infect 81:180–188.
- Karmakar, P., Shrivastava, P., Ray, T.G. 2014. Seroprevalence of Transfusion Transmissible Infections Among Blood Donors at the Blood Bank of a Medical College of Kolkata; *Indian Journal of Public Health Volume* 58 Issue 1.
- Kaur, H., Manjari, M., Thaman, R.G., Singh, G. 2012. Prevalence of Markers of Hepatitis C virus among the Blood Donors; *Journal of Clinical and Diagnostic* Research Vol-6(6) 959-962.
- Kobal, M., Navale, R., Gadgi, P., Dixit, R. 2014. Seroprevalence of HBsAg, Anti-HCV and Anti-HIV in Hemophilia 'A' and 'B' Patients; Scholars Journal of Applied Medical Sciences 2(5F) 1886-1891.
- Kosaraju, K., Faujdar, S., Singh, A., Prabhu, R. 2013. Hepatitis Viruses in Heamodialysis Patients: An Added Insult to Injury?; Hindawi Publishing Corporation Hepatitis Research and Treatment Volume 2013 Article ID 860514 4 pages.
- Kulkarni, N. 2012. Analysis of the seroprevalence of HIV, HBsAg, HCV and syphilitic infections detected in the pretranfusion blood: A short report; IJBTI – International *Journal of Blood Transfusion and Immunohematology* Vol. 2 ISSN 2230-9020.
- Kumar, A., Sharma, S., Ingole, N., Gangane, N. 2013. Rising trends of HCV infection over a period of 4 years among blood donors in central India: A retrospective study; *International Journal of Medicine and Public Health* Vol 3 Issue 4.
- Kumar, A., Sharma, S.M., Ingole, N.S., Gangane, N. 2014. Seroprevalence of Transfusion Transmissible Infections (TTIs) among blood donors in a tertiary care hospital, central India: A prospective study; Muller Journal of Medical Science and Research Vol 5 Issue 2.
- Kumar, A., Sharma, K.A., Gupta, R.K., Kar, P., Chakravarti, A. 2007 Prevalence and risk factors for hepatitis C virus among pregnant women; *Indian J Med Res*; 126(3) 211-5.
- Kumari, A.B., S, Deepa, D, Venkatesha, 2011. Blood Transfusions: Are They Life Saving or Transfusing Infections?; *Online Journal of Health and Allied Sciences* ISSN 0972-5997 Volume 10 Issue 2.
- Lathamani, K., Bhaktha, G., Nayak, S., Kotigadde, S. 2013 Prevalence of HIV, HCV, HBV and Syphilis in Blood donors among the Dakshina Kannada District, India; Int.J. Curr. Microbiol. App. Sci., 2(10) 249-25.
- Leena, M.S., Mohd, S. 2012. Trend and prevalence of transfusion transmitted infections among blood donors in rural teaching institute, south India; *Journal of Pathology of Nepal* Vol. 2 203-206.

- Madhusudhan, K., Thyagarajan, S.P. 2012. Seroprevalence of hepatitis C virus markers in multi-transfused children with beta-thalassemia; BMC Infectious Diseases 12(Suppl 1) P 42.
- Mahanta, J., Medhi, G.K., Paranjape, R., Roy, N., Kohli, A., Brogen, A.S., Bernice, D., Das, H.K., *et al.*, 2008. Injecting and sexual risk behaviours, sexually transmitted infections and HIV prevalence in injecting drug users in three states in India; AIDS 22 (suppl 5) S59–S68.
- Makroo, R.N., Arora, J.S., Chowdhry, M., Bhatia, A., Thakur, U.K., Minimol, A. 2013. Red cell alloimmunization and infectious marker status (human immunodeficiency virus, hepatitis B virus and hepatitis C virus) in multiply transfused thalassemia patients of North India; *Indian Journal of Pathology and Microbiology* vol 56(4) 378-383.
- Mathai, J., Sulochana, P.V., Satyabhama, S., Nair, P.K., Sivakumar, S. 2002. Profile of transfusion transmissible infections and associated risk factors among blood donors of Kerala; *Indian J Pathol Microbiol* 45(3) 319-22.
- Mathur, M., Wanjari, K., Turbadkar, D. 2007. Seroprevalence of HIV, Hepatitis C and Hepatitis B in Multitransfused Thalassemics; *Indian Journal of Medical Microbiology* vol. 26 No. 2.
- Meena, M., Jindal, T., Hazarika, A. 2011. Prevalence of hepatitis B virus and hepatitis C virus among blood donors at a tertiary care hospital in India: a five-year study; Transfusion 51:198-202.
- Mehta, D., Vachhani, J.H., Desai, N.J. 2013. Seroprevalence of Hiv, Hbv, Hcv and Syphilis in Blood Donors; *Indian Journal Of Research Volume*: 2 Issue: 2 ISSN - 2250-1991.
- Mehta, K., Antala, S., Mistry, M., Goswami, Y. 2013. Seropositivity of hepatitis B, hepatitis C, syphilis, and HIV in antenatal women in India; *J Infect Dev Ctries* 7(11) 832-837.
- Mehta, S.H., Vogt, S.L., Srikrishnan, A.K., Vasudevan, C.K., Murugavel, K.G., Saravanan, S., Anand, S., Kumar, M.S., *et al.*, 2010. Epidemiology of hepatitis C virus infection and liver disease among injection drug users (IDUs) in Chennai, India; *Indian J Med Res* 132 pp 706-714.
- Mishra, D., Pensi, T. 2004. Transfusion Associated Hepatitis C in Multi-Transfused Thalassemic Children; Indian Pediatrics 41 287-288.
- Mishra, S., Chayani, N., Sarangi, G., Mallick, B., Pati, S.B. 2002. Seroprevalence of anti HCV antibody in and around Cuttack, Orissa; *Indian J Med Microbiol* 20(1) 40-1.
- Mittal, M., Zaman, S., Bhatnagar, N., Gajjar, M. 2013.
  Transfusion Transmitted Infections In Patients With Hemophilia: A Study From A Tertiary Care Hospital In Western India.; The *Internet Journal of Infectious Diseases* Volume 12 Number 1.
- Oza, T., Agrawat, A., Dhruva, G., Oza, H. 2012. A Study of Prevalence Of HIV, HbsAg And HCV In Thalassemia Major Children; NJIRM Vol. 3(4) eISSN: 0975-9840 pISSN: 2230 9969.
- Pal, D., Ojha, S.K. 2004, Prevalence of HIV and HCV amongst Intravenous Drug Users of Kolkata; *Indian Journal of Medical Microbiology* 22(2) 138.
- Panda, M., Kar, K. 2008. HIV, Hepatitis B and C Infection Status of the Blood Donors in a Blood Bank of a Tertiary

- Health Care Centre of Orissa; *Indian Journal of Public Health* Vol.52 No.1
- Panda, S., Roy, T., Pahari, S., Mehraa, J., Sharma, N., Singh, G, Singh, J., Joseph, F., *et al.*, 2013. Alarming epidemics of human immunodeficiency virus and hepatitis C virus among injection drug users in the northwestern bordering state of Punjab, India: prevalence and correlates; *International Journal of STD and AIDS*; 25(8) 596-606.
- Parthiban, R., Shanmugam, S., Velu, V., Nandakumar, S., Dhevahi, E., Thangaraj, K., Nayak, H.K., Gupte, M.D., et al., 2009. Transmission of hepatitis C virus infection from asymptomatic mother to child in southern India; International Society for Infectious Diseases Volume 13 Issue 6 Pages e394–e400.
- Patel, S., Popat, C., Mazumdar, V., Shah, M., Shringarpure, K., Mehta, K.G., Gandhi, A. 2013. Seroprevalence of HIV, HBV, HCV and syphilis in blood donors at a tertiary hospital (blood bank) in Vadodara; *International Journal of Medical Science and Public Health* Vol 2 Issue 3.
- Patil, P.M., Jawalkar, S., Kulkarni, S., Kumar, M., Mohd, S. 2014. Seroprevalence of hepatitis b and c infection among blood donors in Vijaypur district Karnataka: a comparative study; *J of Evidence Based Med and Hlthcare* Vol. 1 Issue 12 pISSN- 2349-2562 eISSN- 2349-2570.
- Patil, S.R., Ghorpade, M.V., Patil, S.S., Shinde, R.V., Mohite, S.T. 2014. Seroprevalence of Antibodies to the Hepatitis C virus in a Hospital–Based Population: A study from western Maharashtra, India; International Journal of Collaborative Research on Internal Medicine and Public Health Vol 6 No. 4.
- Pawale, J., Biradar, S.S., Domble, V.D., Kulkarni, K, 2013. Seroepidemiology of HIV, HBV, HCV infections among blood donors in Bagalkot district- A cross sectional study; Medica Innovatica Volume 2 Issue 2.
- Phukan, A.C., Sharma, S.K., Das, H.K., Mahanta, J. 2001. HCV activity in an isolated community in North East India; *Indian J.Pathology Microbiology* 44(4):403-405.
- Rajani, M., Jais, M. 2014. Age-wise seroprevalence of hepatitis C virus infection in clinically suspected infectious hepatitis patients attending a tertiary care hospital in Delhi; *International Journal of Medicine and Public Health* Vol 4 Issue 1.
- Ramana, K. V., Reddy, S.K., Rao, S.D. Anand Kalaskar, 2013. Seroprevalence of Blood-borne Viral Infections in Post HAART Era at a Tertiary Care Hospital in South India: A Five Year Trend Analysis (2008-2012) and a Comprehensive Review; *British Journal of Medicine and Medical Research* 3(4) 1929-1937.
- Rawat, V., Bhatt, U., Singhai, M., Kumar, A., Malik, Y.P. 2013. Prevalence of hepatitis C virus infection among blood donors of Kumaon region of Uttarakhand; *Indian Journal of Medical Microbiology* 31(3) 313-321.
- Reddy, A.K., Murthy, K.V.D., V, Lakshmi. 2005. Prevalence of HCV infection in patients on Haemodialysis: survey by antibody and core antigen detection; *Indian Journal of Medical Microbiology* 23 (2)106-110.
- Reddy, G.A., Dakshinamurthy, K.V., Neelaprasad, P., Gangadhar, T., Lakshmi, V. 2005. Prevalence of HBV and HCV dual infection in patients on haemodialysis; *Indian Journal of Medical Microbiology*, 23 (1)41-43.

- Reddy. S., Chowdary, R, Bilolikar, A.K., 2014. Seroprevalence of transfusion transmissible infections among healthy blood donors at KIMS blood bank. *JMSR*; July 2014; Vol. 2, Issue 3.
- Sabharwal, E.R., Biswas, N.K., Purohit, V. 2012. Prevalence and patterns of transfusion transmissible infections among blood donors in Sri Ganganagar, Rajasthan, India: A retrospective study; *Journal of Pharmaceutical and Biomedical Sciences* (JPBMS) Vol. 15 Issue 15.
- Saraswathi, K., Dutta, A. 2007. Study of Human Immunodeficiency Virus and HCV Infections in Intravenous Drug Users in Mumbai; *Indian Journal of Medical Microbiology* Volume 25 Issuse 2 page 174-175.
- Saravanan, S, Velu, V, Kumarasamy, N., Shankar, E.M., Nandakumar, S., Murugavel, K.G., Balakrishnan, P., Solomon, S.S., et al., 2008. The prevalence of hepatitis B virus and hepatitis C virus infection among patients with chronic liver disease in South India; *International Journal* of Infectious Diseases 12 513—518.
- Sarkar, K, Bal, B., Mukherjee, R., Chakraborty, S., Niyogi, S.K., Saha, M.K., Bhattacharya, S.K. 2006. Epidemic of HIV coupled with hepatitis C virus among injecting drug users of Himalayan West Bengal, Eastern India, Bordering Nepal, Bhutan, and Bangladesh; Subst Use Misuse. 41(3)341-52.
- Sastry, J.M., Agawane, S.U., Harke, V.A. 2014. Retrospective study of the five-Year Prevalence and Trends of transfusion transmitted infections (TTIs) among blood donors at a charitable hospital blood bank in Pune, India; *International J. of Healthcare and Biomedical Research* Volume: 2 Issue: 3 Pages 193-200.
- Sethi, B., Kumar, S., Butola, K.S., Mishra, J.P., Kumar, Y. 2014. Seroprevalence pattern among blood donors in a tertiary health care center; *Internet Journal of Medical Update* 9(1) 10-15.
- Shah N, Shah JM, Jhaveri P, Patel K, Shah CK, Shah NR 2013 Seroprevalence of HBV, HCV, HIV and syphilis among blood donors at a tertiary Care Teaching Hospital in Western India; *Gujarat Medical Journal* Vol. 68 No. 2.
- Shah N, Mishra A, Chauhan D, Vora C, Shah N 2010 Study on effectiveness of transfusion program in thalassemia major patients receiving multiple blood transfusions at a transfusion centre in Western India; *Asian J Transfus Sci* 4(2) 94–98.
- Shah H, Patel D, Panchal N, Rajput A, Shah U, Vegad M 2011 Seroprevalence of Transfusion Associated Hepatitis C Virus (HCV) in Multi-Transfused Thalassemic Children of the Tertiary care hospital; *Indian Journal of Applied-Basic Medical Sciences* Volume 13a Issue 16.
- Sharma R, Sinha P, Bachiwal R, Rishi S 2007 Seroprevalence of anti-hepatitis C virus antibody in a hospital-based population of Jaipur, Rajasthan; *Indian Journal of Community Medicine* Volume 32 Issue 2 Page 158-159.

- Sidhu M, Kotwal U, Kapoor R, Raina T 2013 Seroprevalence of human immunodeficiency virus, hepatitis B virus and hepatits C virus in blood donors of Jammu Province: A tertiary care centre experience; *Asian J Transfus Sci* 7(2) 162–163.
- Sievert W, Altraif I, Razavi H, Abdo A, Ahmed EA, Alomair A, Amarapurkar D, Chen CH, *et al.*, 2011 A systematic review of hepatitis C virus epidemiology in Asia, Australia and Egypt; Liver International ISSN 1478-3223.
- Singh S K, Singh UR, Kol PC 2015 Transfusion Transmitted Infection Among the Blood Donors in Central India: - A Tertiary Care Hospital Based Study; *Indian Journal of Research* Volume 4 Issue 4 ISSN - 2250-1991.
- Sinha S K, Roychoudhury S, Biswas K, Biswas P, Bandopadhyay R 2012 Prevalence of HIV, Hepatitis B, Hepatitis C and Syphilis in donor's blood: A study from eastern part of India; *Open Journal of Hematology* 3-1.
- Solomon S, Aylur K S, Mehta S, Vasudevan CK, Murugavel KG, Thamburaj E, Santhanam A, M Suresh Kumar, et al., 2008 High prevalence of HIV, HIV/hepatitis C virus co-infection and risk behaviors among IDUs in Chennai, India: A Cause for Concern; J Acquir Immune Defic Syndr 49(3) 327–332.
- Sood A, Midha V, Bansal M, Sood N, Puri S, Thara A 2012 Perinatal transmission of hepatitis C virus in northern India; *Indian Journal of Gastroenterology* Volume 31 Issue 1 pp 27-29.
- Sood S, Malvankar S 2010 Seroprevalence of Hepatitis B Surface Antigen, Antibodies to the Hepatitis C Virus, and Human Immunodeficiency Virus in a Hospital-Based Population in Jaipur, Rajasthan; *Indian J Community Med* 35(1) 165–169.
- Thakral B, Marwaha N, Chawla YK, Saluja K, Sharma A, Sharma RR, Minz RW, Agnihotri SK 2006 Prevalence and significance of hepatitis C virus (HCV) seropositivity in blood donors; *Indian J Med Res* 124 pp 431-438.
- Uppal Y, Garg S, Malhotra S, Singh MM, Gupta VK, Mishra B, Singh SV 2009 Hepatitis B and C virus infection in an urban slum of Northern India; *J Commun Dis* 41(3) 201-4.
- Vani G, Gopal R, Mangaiyarkarasi T 2014 Seroprevalence of hepatitis C virus antibodies among general patients attending a tertiary care hospital at Puducherry; CIBTech *Journal of Microbiology* Vol. 3 (2) ISSN: 2319-3867.
- Verma R, Behera BK, Jain RB, Arora V, Chayal V, Gill PS 2014 Hepatitis C, a silent threat to the community of Haryana, India: a community-based study; *Australasian Medical Journal* 7 1 11-16.
- Vidja P, Vachhani J, Sheikh S, Santwani P 2011 Blood Transfusion Transmitted Infections in Multiple Blood Transfused Patients of Beta Thalassaemia; Indian J Hematol Blood Transfusion 27(2) 65–6.